

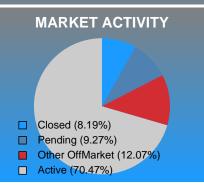
Area Delimited by Counties Coal, Garvin, Murray, Pontotoc



MONTHLY INVENTORY ANALYSIS

Report produced on May 11, 2018 for MLS Technology Inc.

Compared		April	
Metrics	2017	2018	+/-%
Closed Listings	33	38	15.15%
Pending Listings	47	43	-8.51%
New Listings	97	128	31.96%
Median List Price	110,000	89,900	-18.27%
Median Sale Price	110,000	88,550	-19.50%
Median Percent of List Price to Selling Price	96.98%	96.13%	-0.88%
Median Days on Market to Sale	26.00	43.00	65.38%
End of Month Inventory	278	327	17.63%
Months Supply of Inventory	7.72	7.82	1.22%



Absorption: Last 12 months, an Average of **42** Sales/Month **Active Inventory** as of April 30, 2018 = **327**

Analysis Wrap-Up

Months Supply of Inventory (MSI) Increases

The total housing inventory at the end of April 2018 rose 17.63% to 327 existing homes available for sale. Over the last 12 months this area has had an average of 42 closed sales per month. This represents an unsold inventory index of 7.82 MSI for this period.

Median Sale Price Falling

According to the preliminary trends, this market area has experienced some downward momentum with the decline of Median Price this month. Prices dipped **19.50%** in April 2018 to \$88,550 versus the previous year at \$110,000.

Median Days on Market Lengthens

The median number of **43.00** days that homes spent on the market before selling increased by 17.00 days or **65.38%** in April 2018 compared to last year's same month at **26.00** DOM.

Sales Success for April 2018 is Positive

Overall, with Median Prices falling and Days on Market increasing, the Listed versus Closed Ratio finished weak this month.

There were 128 New Listings in April 2018, up **31.96%** from last year at 97. Furthermore, there were 38 Closed Listings this month versus last year at 33, a **15.15%** increase.

Closed versus Listed trends yielded a **29.7%** ratio, down from previous year's, April 2017, at **34.0%**, a **12.74%** downswing. This will certainly create pressure on an increasing Month's Supply of Inventory (MSI) in the months to come.

What's in this Issue

Closed Listings	1
Pending Listings	2
New Listings	3
Inventory	4
Months Supply of Inventory	5
Median Days on Market to Sale	6
Median List Price at Closing	7
Median Sale Price at Closing	8
Median Percent of List Price to Selling Price	9
Market Summary	10

Real Estate is Local

Consumers Should Consult with a REALTOR®

Buying or selling real estate, for a majority of consumers, is one of the most important decisions they will make. Choosing a real estate professional continues to be a vital part of this process.

Identify a Professional to Manage the Procedure

REALTORS® are well-informed about critical factors that affect your specific market area - such as changes in market conditions, consumer attitudes and interest rates.

Are You Ready to Buy or Sell Real Estate?

Contact an experienced REALTOR®

Visit www.tulsarealtors.com to find a REALTOR® today.

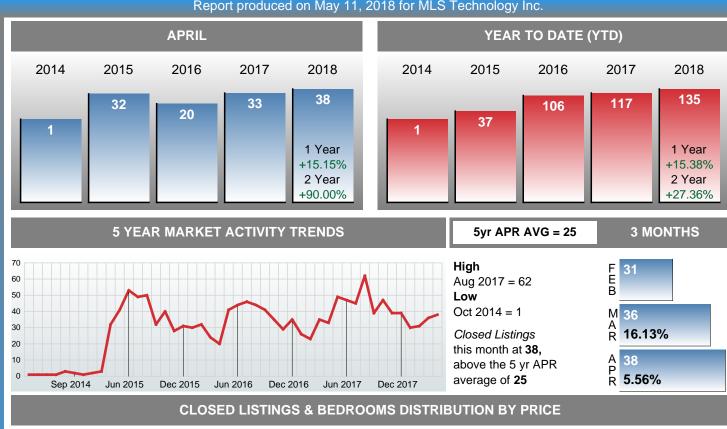


Area Delimited by Counties Coal, Garvin, Murray, Pontotoc



CLOSED LISTINGS

Report produced on May 11, 2018 for MLS Technology Inc.



	Distribution of	f Closed Listings by Price Range	%	MDOM	1-2 Beds	3 Beds	4 Beds	5+ Beds
\$10,000 and less	1	r closed Eistings by Thice Range	2.63%	136.0	1	0	0	0
\$10,001 \$60,000	7		18.42%	28.0	5	2	0	0
\$60,001 \$70,000	5		13.16%	26.0	1	4	0	0
\$70,001 \$110,000	10		26.32%	37.0	2	7	1	0
\$110,001 \$150,000	5		13.16%	24.0	0	4	1	0
\$150,001 \$210,000	5		13.16%	77.0	0	4	1	0
\$210,001 and up	5		13.16%	93.0	0	3	2	0
Total Closed Units 38				9	24	5	0	
Total Close	Total Closed Volume 4,111,150		100%	43.0	386.90K	2.86M	863.40K	0.00B
Median Clo	sed Price	\$88,550			\$49,900	\$102,000	\$194,900	\$0

Contact: MLS Technology Inc.

Ready to Buy or Sell Real Estate?

Phone: 918-663-7500

Email: support@mlstechnology.com

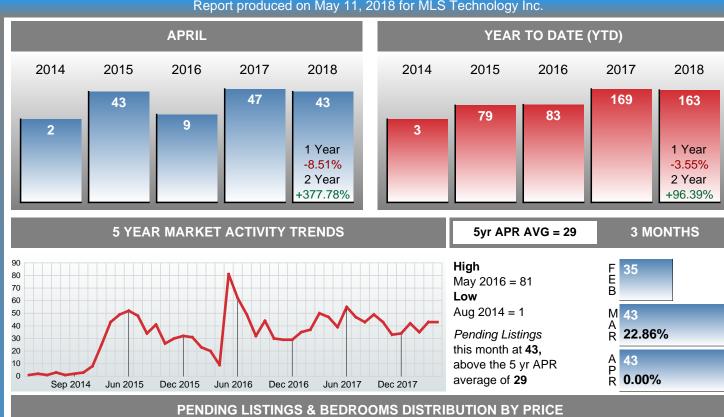


Area Delimited by Counties Coal, Garvin, Murray, Pontotoc



PENDING LISTINGS

Report produced on May 11, 2018 for MLS Technology Inc.



	Distribution of	Pending Listings by Price Range	%	MDOM	1-2 Beds	3 Beds	4 Beds	5+ Beds
\$30,000 and less	5		11.63%	18.0	2	3	0	0
\$30,001 \$50,000	4		9.30%	4.5	2	2	0	0
\$50,001 \$80,000	7		16.28%	8.0	5	2	0	0
\$80,001 \$150,000	11		25.58%	23.0	0	9	2	0
\$150,001 \$200,000	6		13.95%	18.5	0	5	1	0
\$200,001 \$270,000	5		11.63%	58.0	0	4	1	0
\$270,001 and up	5		11.63%	23.0	0	0	3	2
Total Pend	ing Units	43			9	25	7	2
Total Pend	ing Volume	6,564,900	100%	23.0	440.20K	3.16M	1.56M	1.40M
Median Lis	ting Price	\$124,000			\$52,500	\$135,000	\$230,000	\$702,000

Contact: MLS Technology Inc.

Ready to Buy or Sell Real Estate?

Phone: 918-663-7500

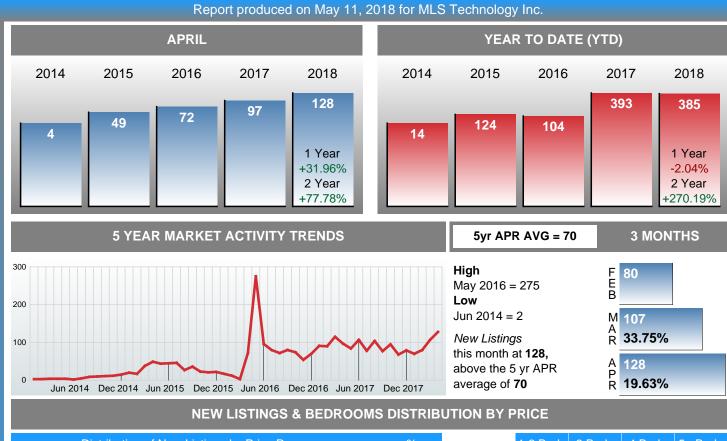
Email: support@mlstechnology.com



Area Delimited by Counties Coal, Garvin, Murray, Pontotoc



NEW LISTINGS



		NEW LISTINGS &	DEDRUCINO DISTRIBI	OHON BI FRICE			
	Distribution of New	Listings by Price Rang	ge %	1-2 Beds	3 Beds	4 Beds	
\$30,000 and less	9		7.03%	6	3	0	
\$30,001 \$60,000	18		14.06%	10	8	0	
\$60,001 \$90,000	19		14.84%	11	6	2	
\$90,001 \$160,000	33		25.78%	5	22	6	
\$160,001 \$250,000	22		17.19%	2	16	4	
\$250,001 \$320,000	12		9.38%	0	5	7	
\$320,001 and up	15		11.72%	4	3	3	
Total New Lis	sted Units	128		38	63	22	
Total New Lis	sted Volume	21,860,219	100%	4.88M	9.43M	5.07M	
Median New I	Listed Listing Price	\$129,900		\$69,000	\$135,000	\$239,500	

Contact: MLS Technology Inc.

Ready to Buy or Sell Real Estate?

Phone: 918-663-7500

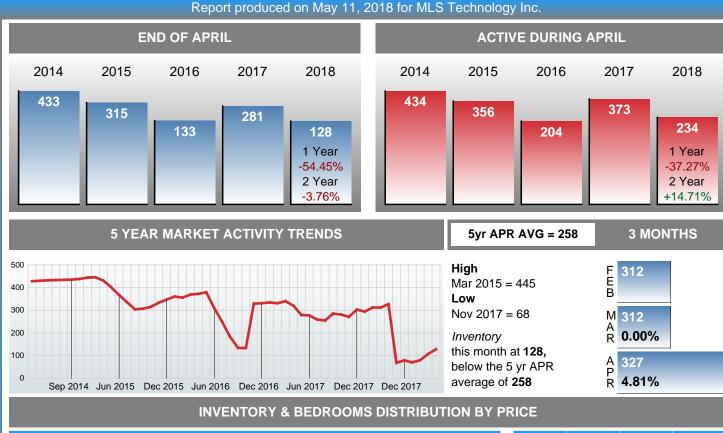
Email: support@mlstechnology.com



Area Delimited by Counties Coal, Garvin, Murray, Pontotoc



ACTIVE INVENTORY



	INVERTORY & DEDICOMIS DISTRIBUTION BY TRICE										
	Distribution of Invento	ory by Price Range	%	MDOM	1-2 Beds	3 Beds	4 Beds	5+ Beds			
\$30,000 and less	24		7.34%	47.5	23	1	0	0			
\$30,001 \$70,000	47		14.37%	59.0	27	19	1	0			
\$70,001 \$100,000	50		15.29%	61.5	20	24	6	0			
\$100,001 \$160,000	75		22.94%	52.0	23	41	10	1			
\$160,001 \$240,000	58		17.74%	57.5	12	36	10	0			
\$240,001 \$350,000	38		11.62%	39.0	6	14	17	1			
\$350,001 and up	35		10.70%	58.0	7	14	7	7			
Total Active Inventory by Units 327		327			118	149	51	9			
Total Active I	nventory by Volume	61,176,789	100%	55.0	15.93M	27.31M	12.33M	5.61M			
Median Active Inventory Listing Price		\$140,000			\$79,450	\$149,900	\$228,000	\$469,000			

Contact: MLS Technology Inc.

Ready to Buy or Sell Real Estate?

Phone: 918-663-7500

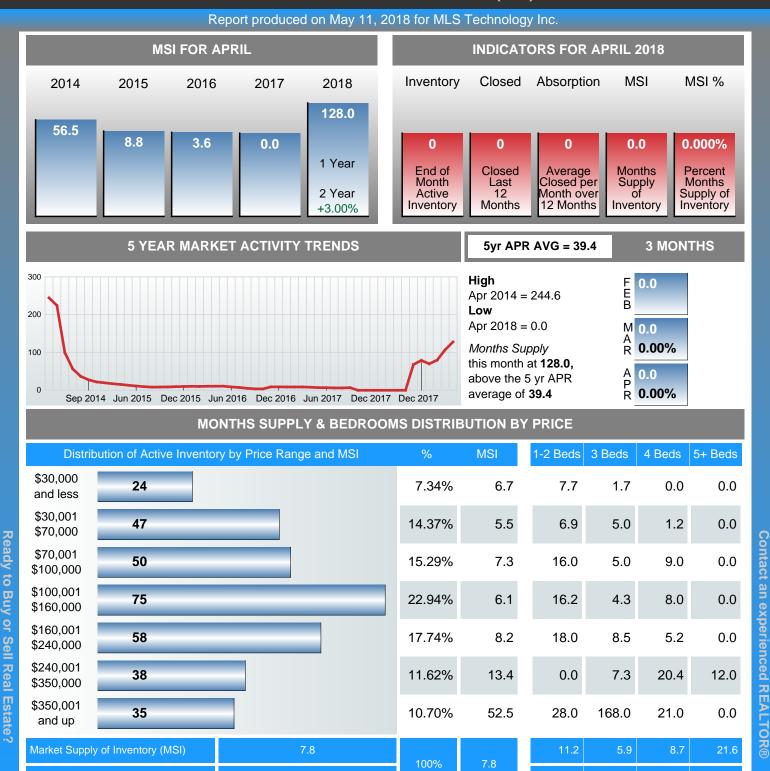
Email: support@mlstechnology.com



Area Delimited by Counties Coal, Garvin, Murray, Pontotoc



MONTHS SUPPLY of INVENTORY (MSI)



Contact: MLS Technology Inc.

Total Active Inventory by Units

Phone: 918-663-7500

Email: support@mlstechnology.com

327

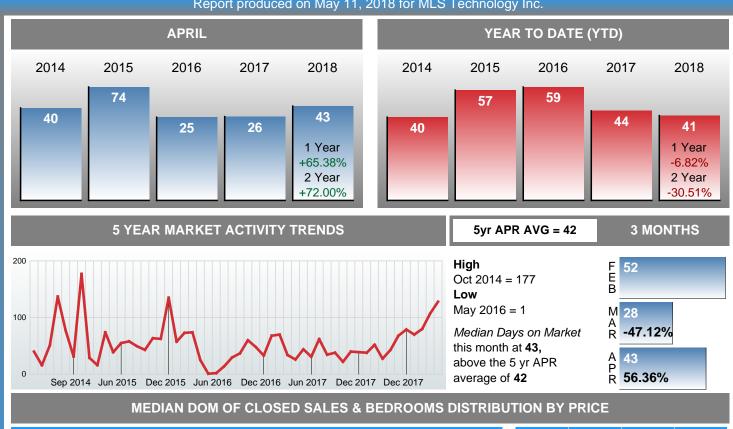


Area Delimited by Counties Coal, Garvin, Murray, Pontotoc



MEDIAN DAYS ON MARKET TO SALE

Report produced on May 11, 2018 for MLS Technology Inc.



Distributi	on of Median	Days on Market to Sale by Price Range	%	MDOM	1-2 Beds	3 Beds	4 Beds	5+ Beds
\$10,000 and less	1		2.63%	136.0	136.0	0.0	0.0	0.0
\$10,001 \$60,000	7		18.42%	28.0	28.0	28.0	0.0	0.0
\$60,001 \$70,000	5		13.16%	26.0	26.0	28.5	0.0	0.0
\$70,001 \$110,000	10		26.32%	37.0	2.5	44.0	62.0	0.0
\$110,001 \$150,000	5		13.16%	24.0	0.0	12.5	124.0	0.0
\$150,001 \$210,000	5		13.16%	77.0	0.0	107.5	3.0	0.0
\$210,001 and up	5		13.16%	93.0	0.0	93.0	83.0	0.0
Median Close	ed DOM	43.0			26.0	52.5	62.0	0.0
Total Closed	Units	38	100%	43.0	9	24	5	
Total Closed	Volume	4,111,150			386.90K	2.86M	863.40K	0.00B

Contact: MLS Technology Inc.

Phone: 918-663-7500

Email: support@mlstechnology.com



Ready to Buy or Sell Real Estate?

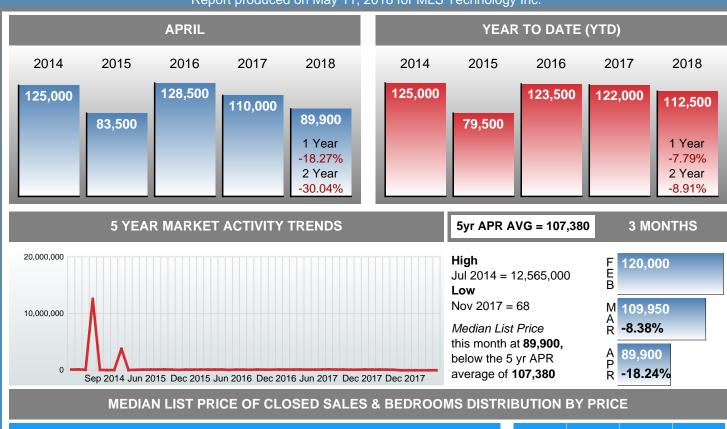
April 2018

Area Delimited by Counties Coal, Garvin, Murray, Pontotoc



MEDIAN LIST PRICE AT CLOSING

Report produced on May 11, 2018 for MLS Technology Inc.



DISTIDU	illoit of Media	an List Price at Closing by Price Range	%	MLPTICE	1-2 beus	3 Deus	4 beus	5+ beus
\$10,000 and less	1		2.63%	9,000	9,000	0	0	0
\$10,001 \$60,000	7		18.42%	30,000	34,900	24,250	0	0
\$60,001 \$70,000	2		5.26%	66,000	62,500	69,500	0	0
\$70,001 \$110,000	11		28.95%	75,000	81,950	75,000	0	0
\$110,001 \$150,000	7		18.42%	120,000	0	118,000	121,250	0
\$150,001 \$210,000	5		13.16%	189,500	0	179,700	197,000	0
\$210,001 and up	5		13.16%	239,500	0	265,000	231,500	0
Median List P	rice	89,900			59,000	107,400	197,000	0
Total Closed Units		38	100%	89,900	9	24	5	
Total Closed \	Volume	4,283,700			419.20K	2.96M	902.50K	0.00B

Contact: MLS Technology Inc. Phone: 918-663-7500

Email: support@mlstechnology.com



Ready to Buy or Sell Real Estate?

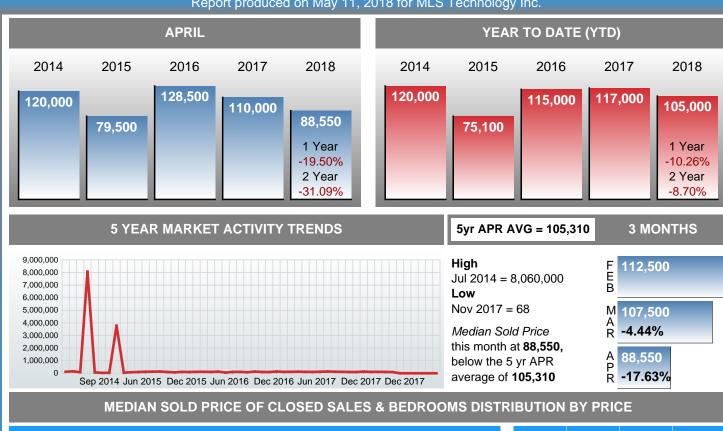
April 2018

Area Delimited by Counties Coal, Garvin, Murray, Pontotoc



MEDIAN SOLD PRICE AT CLOSING

Report produced on May 11, 2018 for MLS Technology Inc.



Distribut	tion of iviedia	an Sold Price at Closing by Price Range	%	M Sale	1-2 Beas	3 Beas	4 Beas	5+ Beas
\$10,000 and less	1		2.63%	6,000	6,000	0	0	0
\$10,001 \$60,000	7		18.42%	26,000	26,000	22,875	0	0
\$60,001 \$70,000	5		13.16%	65,000	62,500	67,250	0	0
\$70,001 \$110,000	10		26.32%	86,250	79,250	87,000	110,000	0
\$110,001 \$150,000	5		13.16%	118,500	0	116,750	124,000	0
\$150,001 \$210,000	5		13.16%	180,000	0	167,500	194,900	0
\$210,001 and up	5		13.16%	230,000	0	255,000	217,250	0
Median Sold F	Price	88,550			49,900	102,000	194,900	0
Total Closed U	Units	38	100%	88,550	9	24	5	
Total Closed \	Volume	4,111,150			386.90K	2.86M	863.40K	0.00B

Phone: 918-663-7500 Contact: MLS Technology Inc. Email: support@mlstechnology.com



Area Delimited by Counties Coal, Garvin, Murray, Pontotoc



MEDIAN PERCENT OF SELLING PRICE TO LISTING PRICE

Report produced on May 11, 2018 for MLS Technology Inc.



	Distribution o	f Sold/List Ratio by Price Range	%	M S/L%	1-2 Beds	3 Beds	4 Beds	5+ Beds
\$10,000 and less	1		2.63%	66.67%	66.67%	0.00%	0.00%	0.00%
\$10,001 \$60,000	7		18.42%	90.15%	90.15%	92.57%	0.00%	0.00%
\$60,001 \$70,000	5		13.16%	93.96%	100.00%	90.90%	0.00%	0.00%
\$70,001 \$110,000	10		26.32%	95.94%	96.88%	96.77%	91.67%	0.00%
\$110,001 \$150,000	5		13.16%	100.00%	0.00%	98.73%	101.22%	0.00%
\$150,001 \$210,000	5		13.16%	95.72%	0.00%	95.35%	98.93%	0.00%
\$210,001 and up	5		13.16%	96.23%	0.00%	96.23%	93.88%	0.00%
Median Sold/List Ratio 96.13%				95.11%	96.13%	96.27%	0.00%	
Total Closed	d Units	38	100%	96.13%	9	24	5	
Total Closed Volume		4,111,150			386.90K	2.86M	863.40K	0.00B

Contact: MLS Technology Inc.

Ready to Buy or Sell Real Estate?

Phone: 918-663-7500

Email: support@mlstechnology.com

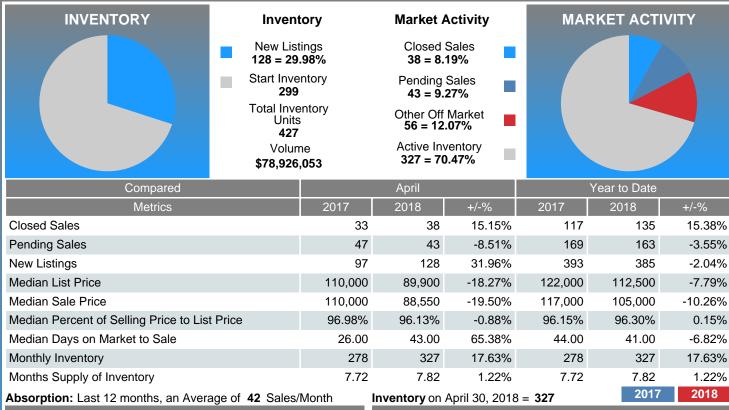


Area Delimited by Counties Coal, Garvin, Murray, Pontotoc

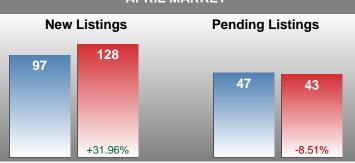


MARKET SUMMARY

Report produced on May 11, 2018 for MLS Technology Inc.











Ready to Buy or Sell Real Estate?



Phone: 918-663-7500 Email: support@mlstechnology.com