

Area Delimited by Counties Haskell, Latimer, Leflore, Mcintosh, Pittsburg, Pushmataha



ΙΤΥ

MONTHLY INVENTORY ANALYSIS

Report produced on May 11, 2018 for MLS Technology Inc.

Compared	April			MARKET ACTIVI
Metrics	2017	2018	+/-%	
Closed Listings	77	91	18.18%	
Pending Listings	90	121	34.44%	
New Listings	317	299	-5.68%	
Median List Price	89,900	82,500	-8.23%	
Median Sale Price	85,000	77,500	-8.82%	
Median Percent of List Price to Selling Price	95.19%	95.38%	0.20%	Closed (5.35%)
Median Days on Market to Sale	48.00	61.00	27.08%	Pending (7.12%)
End of Month Inventory	1,200	1,336	11.33%	Other OffMarket (8.94%)
Months Supply of Inventory	14.71	14.90	1.30%	□ Active (78.59%)

Absorption: Last 12 months, an Average of **90** Sales/Month Active Inventory as of April 30, 2018 = **1,336**

Analysis Wrap-Up

Months Supply of Inventory (MSI) Increases

The total housing inventory at the end of April 2018 rose **11.33%** to 1,336 existing homes available for sale. Over the last 12 months this area has had an average of 90 closed sales per month. This represents an unsold inventory index of **14.90** MSI for this period.

Median Sale Price Falling

According to the preliminary trends, this market area has experienced some downward momentum with the decline of Median Price this month. Prices dipped **8.82%** in April 2018 to \$77,500 versus the previous year at \$85,000.

Median Days on Market Lengthens

The median number of **61.00** days that homes spent on the market before selling increased by 13.00 days or **27.08%** in April 2018 compared to last year's same month at **48.00** DOM.

Sales Success for April 2018 is Positive

Overall, with Median Prices falling and Days on Market increasing, the Listed versus Closed Ratio finished strong this month.

There were 299 New Listings in April 2018, down **5.68%** from last year at 317. Furthermore, there were 91 Closed Listings this month versus last year at 77, a **18.18%** increase.

Closed versus Listed trends yielded a **30.4%** ratio, up from previous year's, April 2017, at **24.3%**, a **25.30%** upswing. This will certainly create pressure on an increasing Month's Supply of Inventory (MSI) in the months to come.

What's in this Issue				
Closed Listings	1			
Pending Listings	2			
New Listings	3			
Inventory	4			
Months Supply of Inventory				
Median Days on Market to Sale				
Median List Price at Closing				
Median Sale Price at Closing				
Median Percent of List Price to Selling Price	9			
Market Summary	10			

Real Estate is Local

Consumers Should Consult with a REALTOR®

Buying or selling real estate, for a majority of consumers, is one of the most important decisions they will make. Choosing a real estate professional continues to be a vital part of this process.

Identify a Professional to Manage the Procedure

REALTORS® are well-informed about critical factors that affect your specific market area - such as changes in market conditions, consumer attitudes and interest rates.

Are You Ready to Buy or Sell Real Estate?

Contact an experienced REALTOR®

Visit www.tulsarealtors.com to find a REALTOR® today.

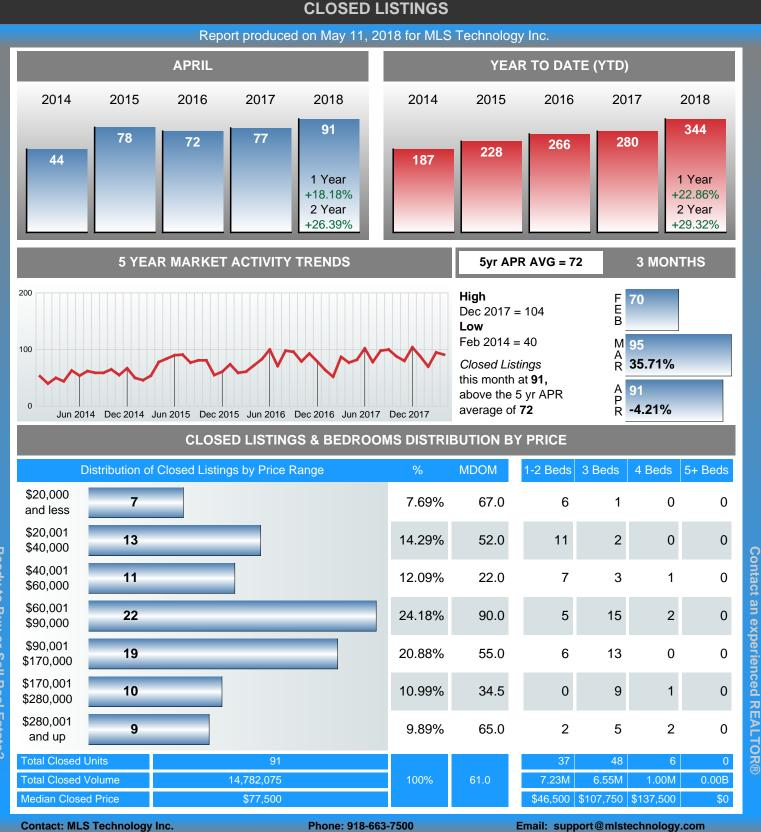
Last update: May 11, 2018

April 2018

REDATUM

Area Delimited by Counties Haskell, Latimer, Leflore, Mcintosh, Pittsburg, Pushmataha





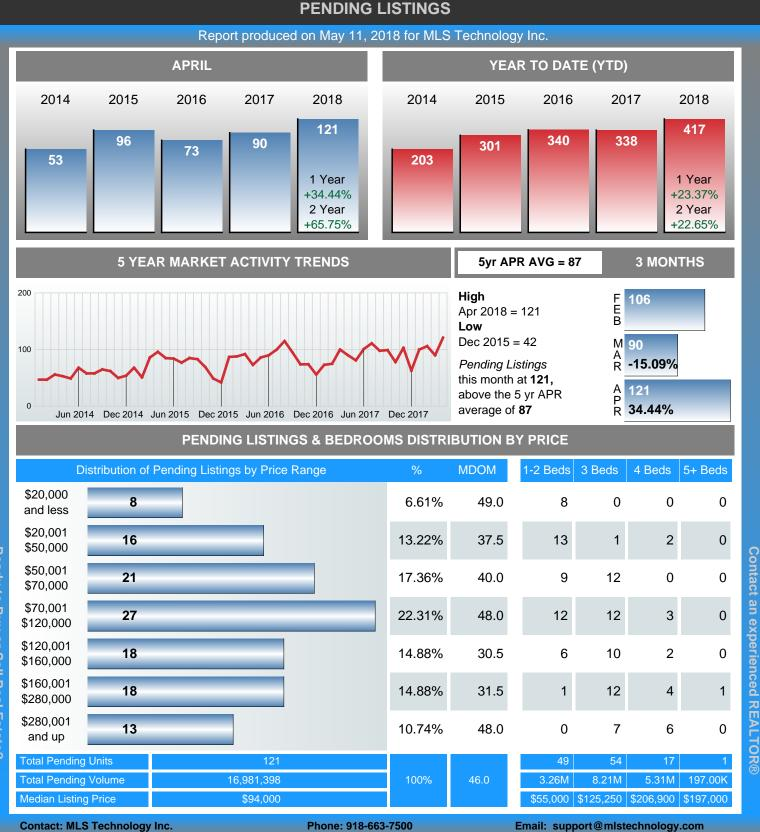
Last update: May 11, 2018

April 2018

REDATUM

Area Delimited by Counties Haskell, Latimer, Leflore, Mcintosh, Pittsburg, Pushmataha





REDATUM

Area Delimited by Counties Haskell, Latimer, Leflore, Mcintosh, Pittsburg, Pushmataha

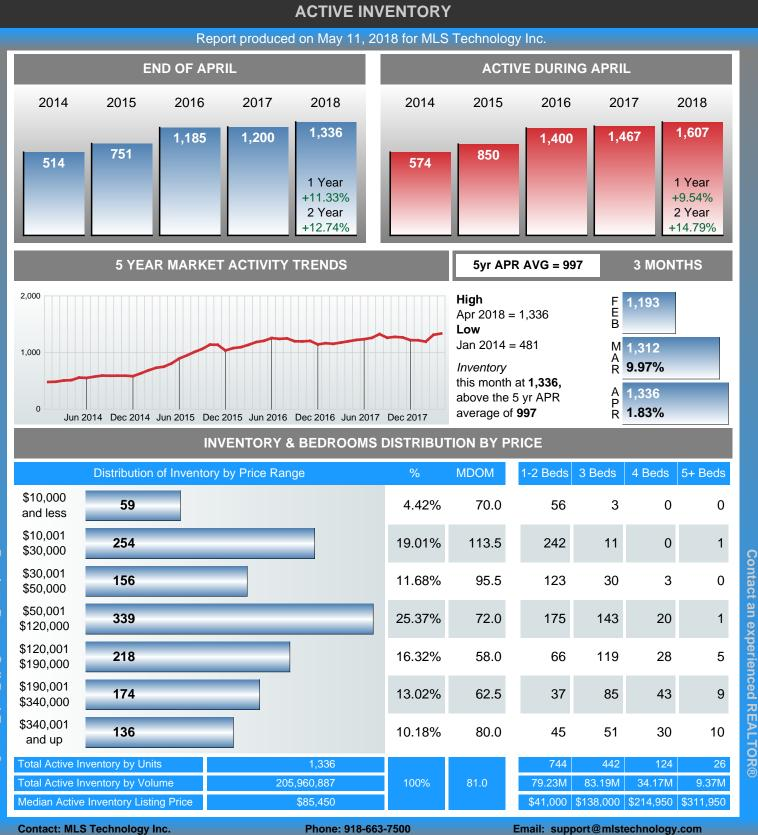




REDATUM

Area Delimited by Counties Haskell, Latimer, Leflore, Mcintosh, Pittsburg, Pushmataha

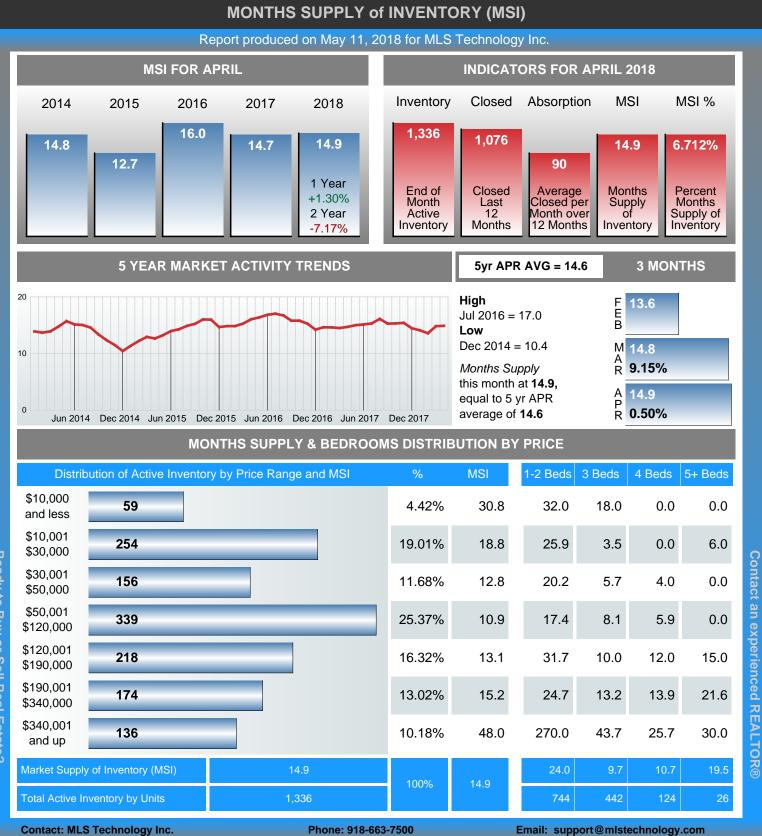




REDATUM

Area Delimited by Counties Haskell, Latimer, Leflore, Mcintosh, Pittsburg, Pushmataha

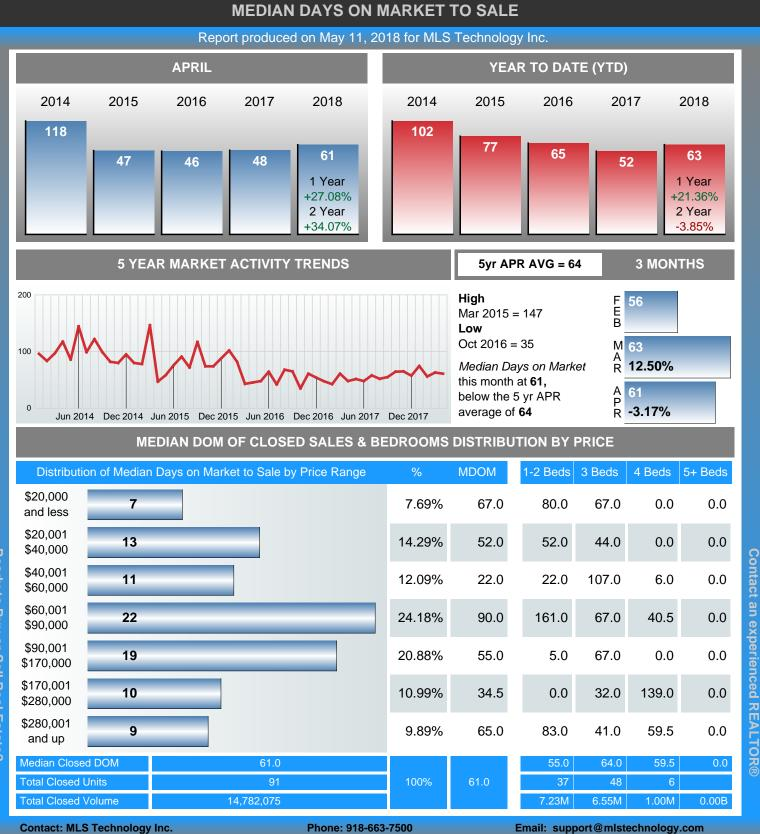




REDATUM

Area Delimited by Counties Haskell, Latimer, Leflore, Mcintosh, Pittsburg, Pushmataha

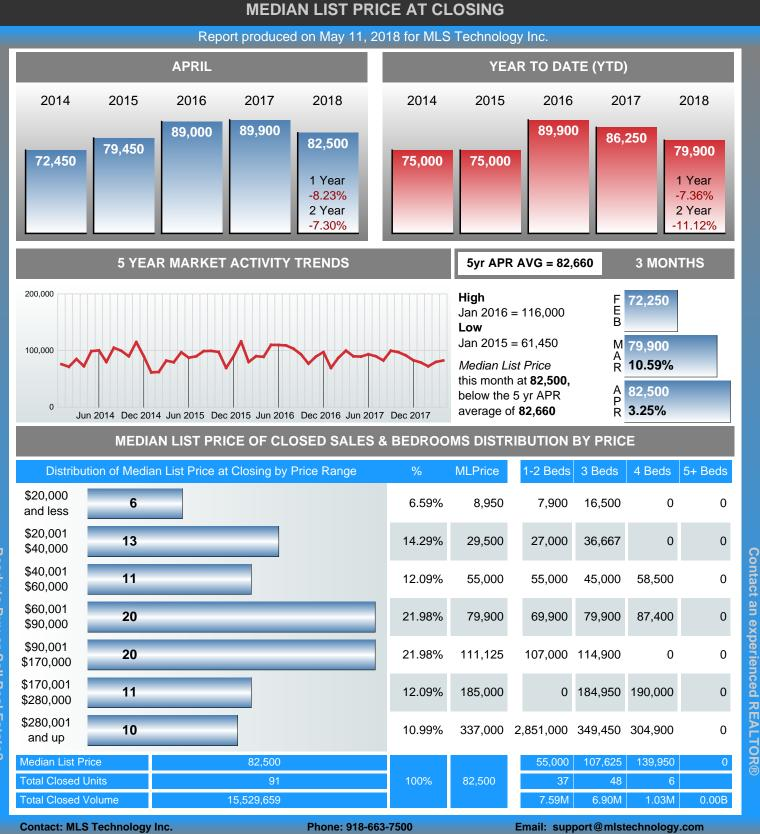




REDATUM

Area Delimited by Counties Haskell, Latimer, Leflore, Mcintosh, Pittsburg, Pushmataha

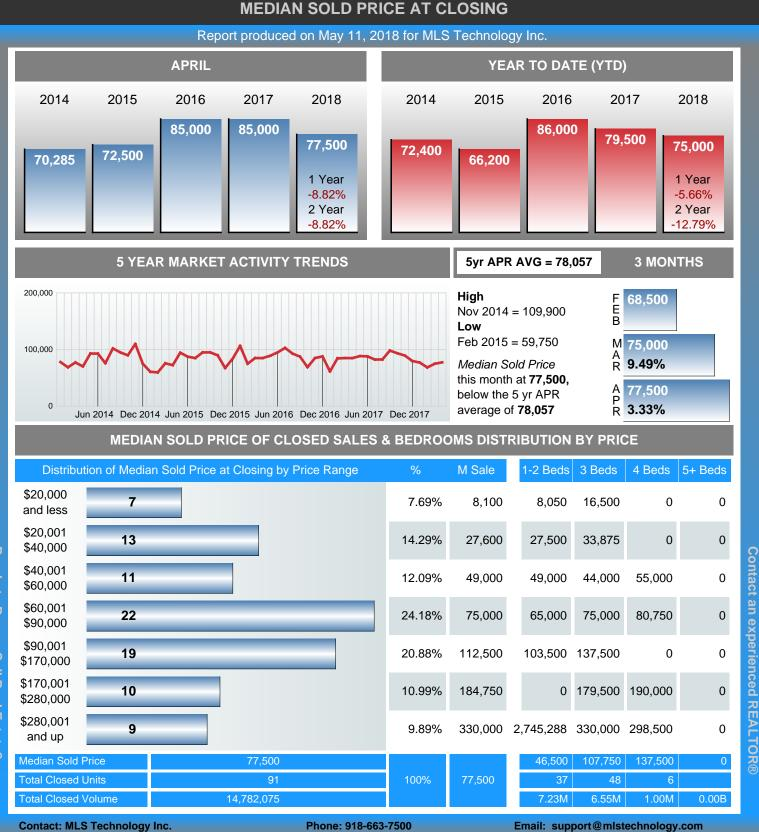




REDATUM

Area Delimited by Counties Haskell, Latimer, Leflore, Mcintosh, Pittsburg, Pushmataha







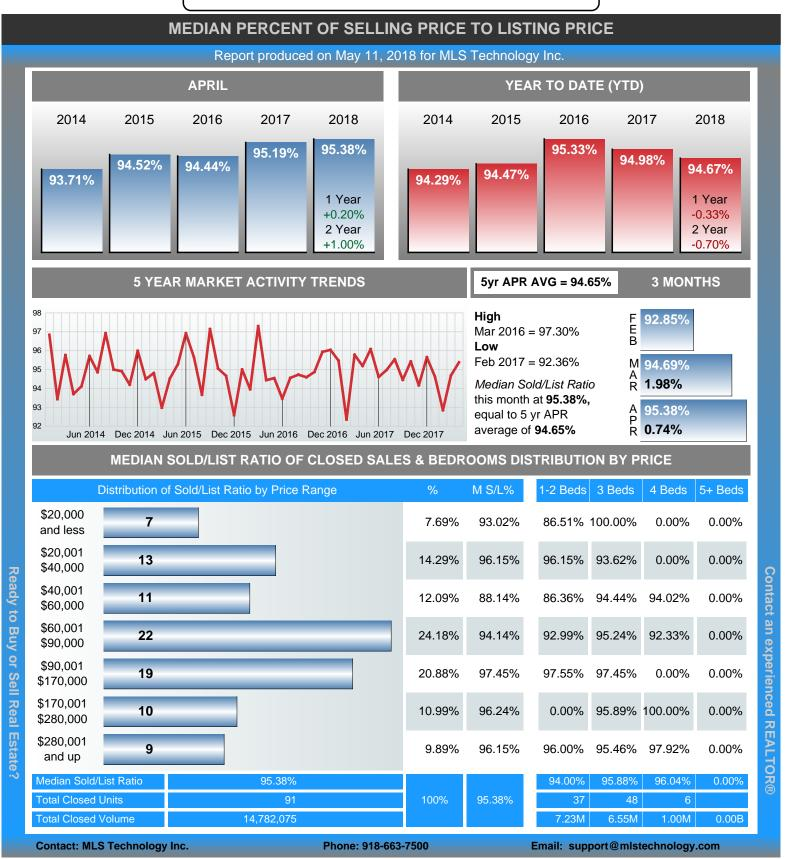
Last update: May 11, 2018

April 2018



Area Delimited by Counties Haskell, Latimer, Leflore, Mcintosh, Pittsburg, Pushmataha





RELLDATUM

April 2018

Area Delimited by Counties Haskell, Latimer, Leflore, Mcintosh, Pittsburg, Pushmataha



