

August 2018

Area Delimited by Counties Coal, Garvin, Murray, Pontotoc



MONTHLY INVENTORY ANALYSIS

Report produced on Sep 12, 2018 for MLS Technology Inc.

Compared	August			MARKET ACTIVITY
Metrics	2017	2018	+/-%	
Closed Listings	62	53	-14.52%	
Pending Listings	43	54	25.58%	
New Listings	104	84	-19.23%	
Average List Price	135,297	139,864	3.38%	
Average Sale Price	128,083	132,583	3.51%	
Average Percent of List Price to Selling Price	93.00%	93.00%	0.01%	Closed (10.31%)
Average Days on Market to Sale	52.27	58.49	11.89%	Pending (10.51%)
End of Month Inventory	298	370	24.16%	Other OffMarket (7.20%)
Months Supply of Inventory	7.77	9.04	16.32%	□ Active (71.98%)

Absorption: Last 12 months, an Average of **41** Sales/Month Active Inventory as of August 31, 2018 = **370**

Analysis Wrap-Up

Months Supply of Inventory (MSI) Increases

The total housing inventory at the end of August 2018 rose **24.16%** to 370 existing homes available for sale. Over the last 12 months this area has had an average of 41 closed sales per month. This represents an unsold inventory index of **9.04** MSI for this period.

Average Sale Price Going Up

Ready to Buy or Sell Real Estate

According to the preliminary trends, this market area has experienced some upward momentum with the increase of Average Price this month. Prices went up **3.51%** in August 2018 to \$132,583 versus the previous year at \$128,083.

Average Days on Market Lengthens

The average number of **58.49** days that homes spent on the market before selling increased by 6.22 days or **11.89%** in August 2018 compared to last year's same month at **52.27** DOM.

Sales Success for August 2018 is Positive

Overall, with Average Prices going up and Days on Market increasing, the Listed versus Closed Ratio finished strong this month.

There were 84 New Listings in August 2018, down **19.23%** from last year at 104. Furthermore, there were 53 Closed Listings this month versus last year at 62, a **-14.52%** decrease.

Closed versus Listed trends yielded a **63.1%** ratio, up from previous year's, August 2017, at **59.6%**, a **5.84%** upswing. This will certainly create pressure on an increasing Month's Supply of Inventory (MSI) in the months to come.

What's in this Issue	
Closed Listings	1
Pending Listings	2
New Listings	3
Inventory	4
Months Supply of Inventory	
Average Days on Market to Sale	
Average List Price at Closing	
Average Sale Price at Closing	
Average Percent of List Price to Selling Price	
Market Summary	10

Real Estate is Local

Consumers Should Consult with a REALTOR®

Buying or selling real estate, for a majority of consumers, is one of the most important decisions they will make. Choosing a real estate professional continues to be a vital part of this process.

Identify a Professional to Manage the Procedure

REALTORS® are well-informed about critical factors that affect your specific market area - such as changes in market conditions, consumer attitudes and interest rates.

Are You Ready to Buy or Sell Real Estate?

Contact an experienced REALTOR®

Visit www.tulsarealtors.com to find a REALTOR® today.

August 2018

Area Delimited by Counties Coal, Garvin, Murray, Pontotoc

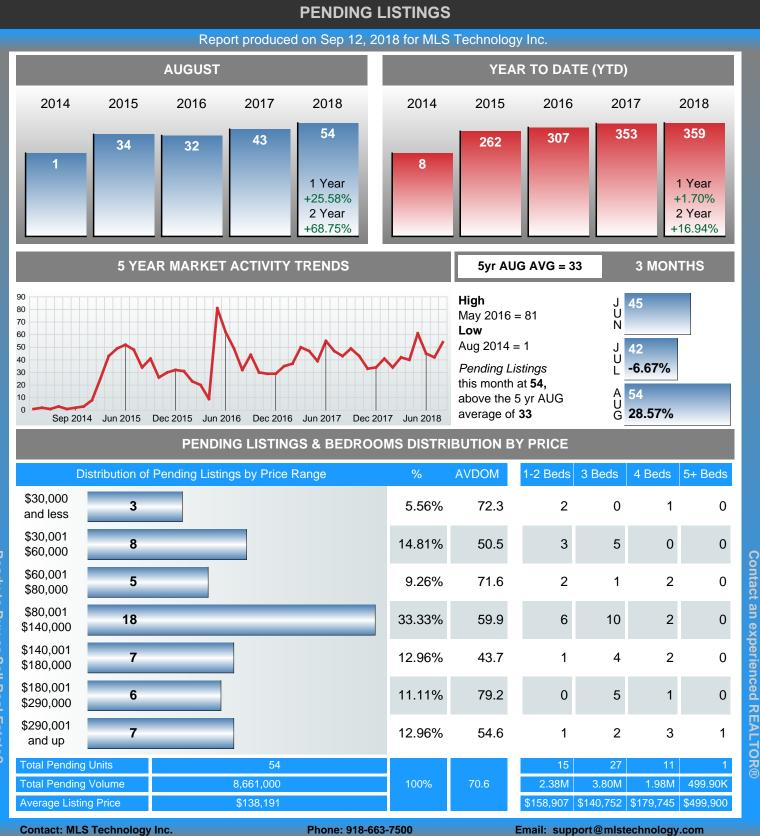




August 2018

Area Delimited by Counties Coal, Garvin, Murray, Pontotoc





August 2018

Area Delimited by Counties Coal, Garvin, Murray, Pontotoc

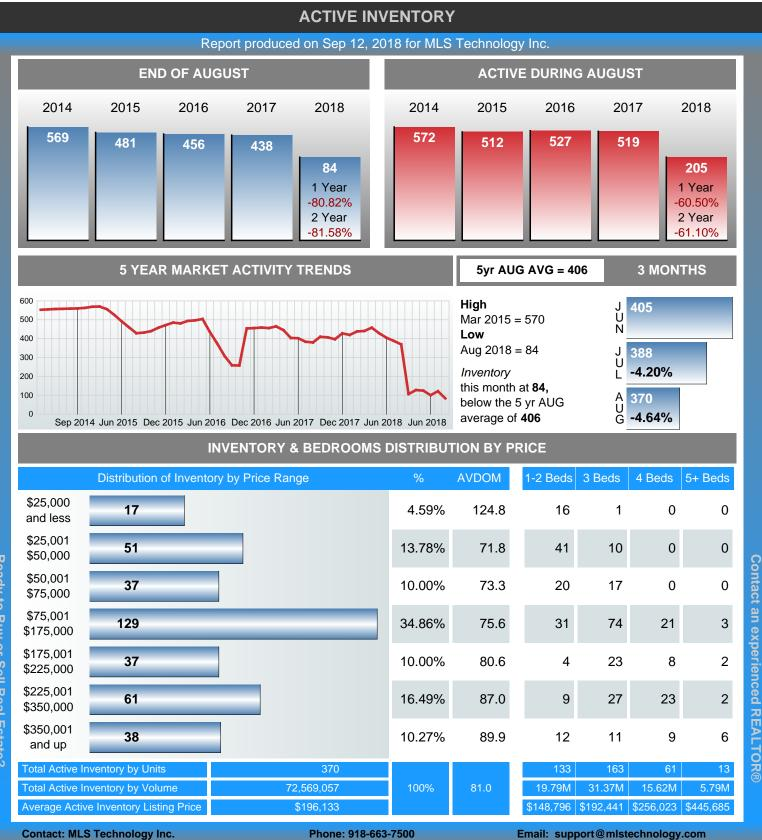




August 2018

Area Delimited by Counties Coal, Garvin, Murray, Pontotoc



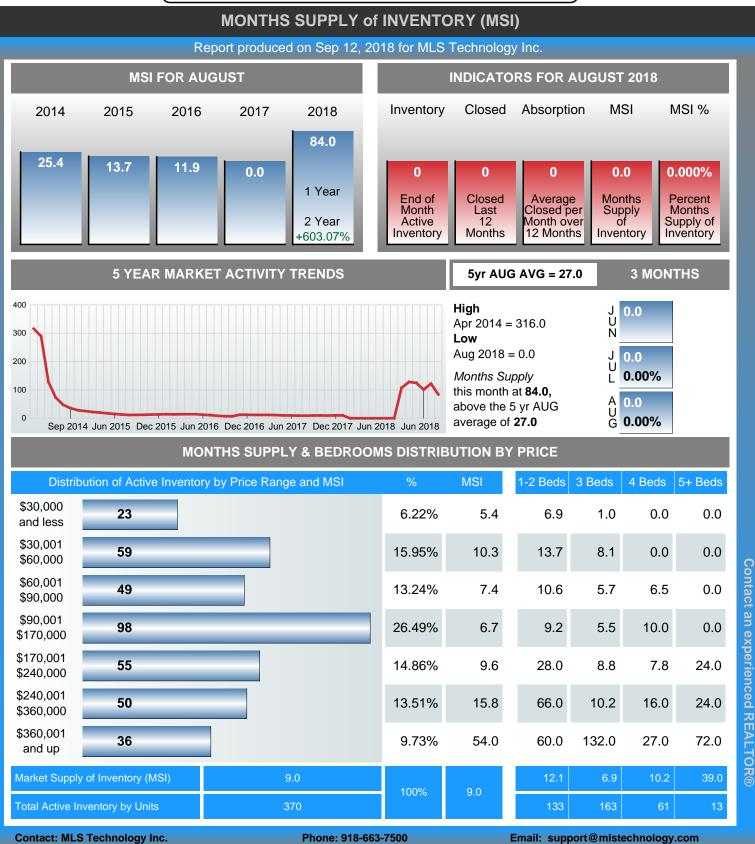


REDATUM

August 2018

Area Delimited by Counties Coal, Garvin, Murray, Pontotoc





RELADATUM

August 2018

Area Delimited by Counties Coal, Garvin, Murray, Pontotoc





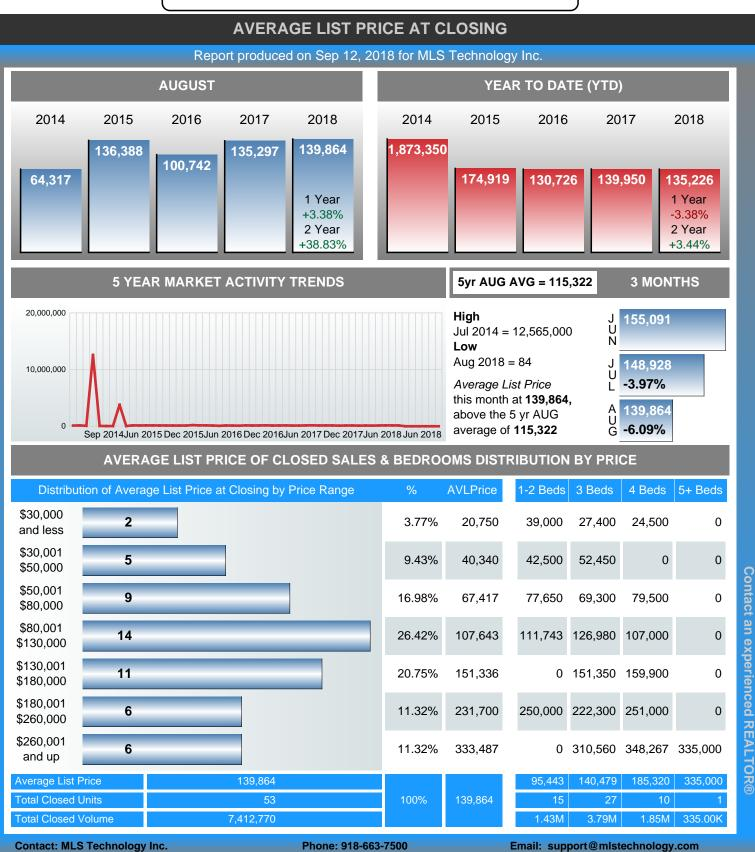
Phone: 918-663-7500

RELADATUM

August 2018

Area Delimited by Counties Coal, Garvin, Murray, Pontotoc



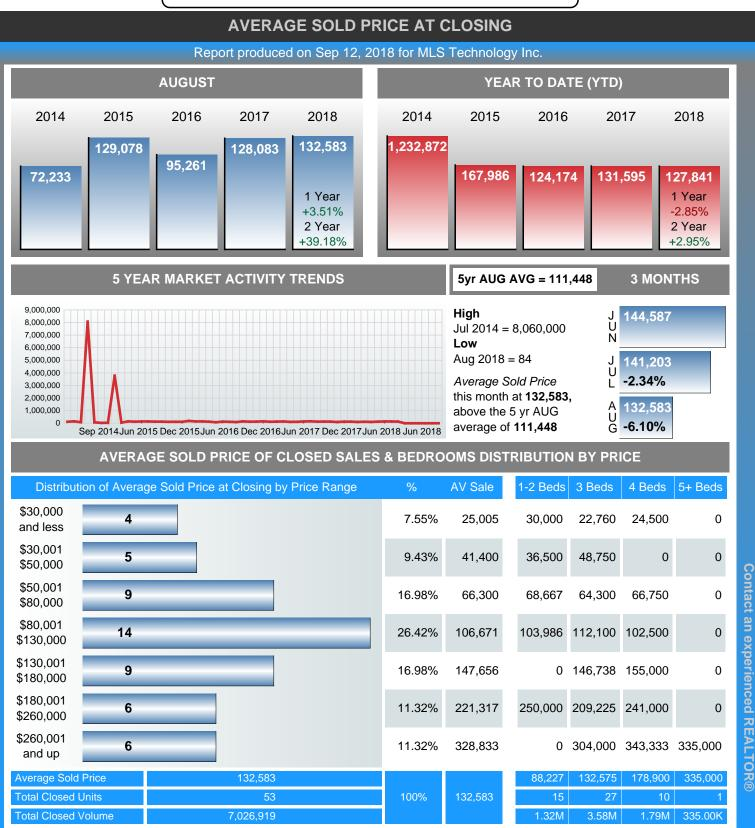


RELADATUM

August 2018

Area Delimited by Counties Coal, Garvin, Murray, Pontotoc





Contact: MLS Technology Inc.

Reports produced and compiled by RE STATS Inc. Information is deemed reliable but not guaranteed. Does not reflect all market activity.

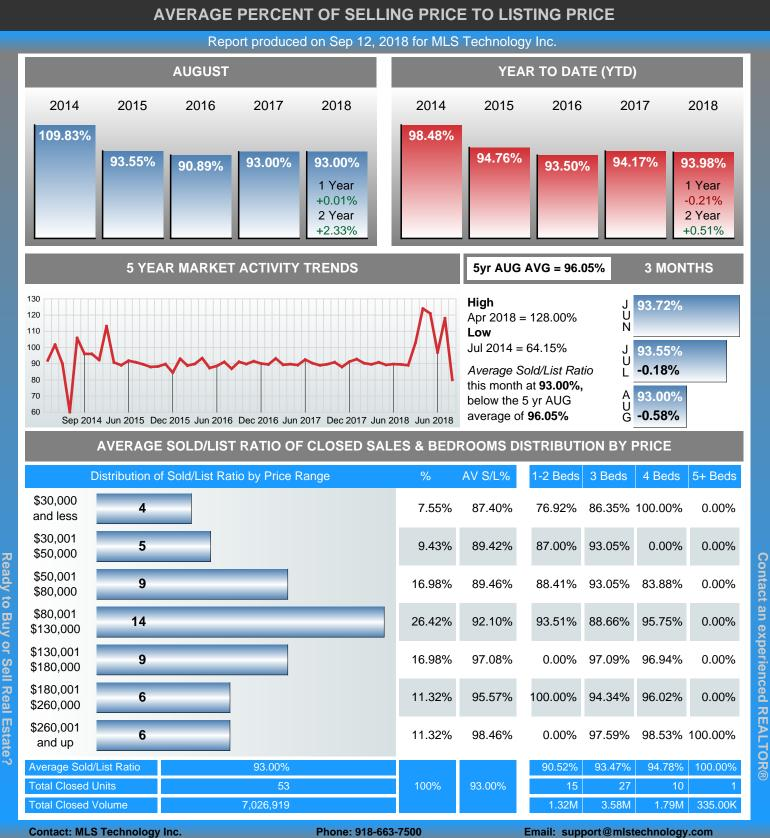
Phone: 918-663-7500

Email: support@mlstechnology.com

August 2018

Area Delimited by Counties Coal, Garvin, Murray, Pontotoc





Phone: 918-663-7500

RELLDATUM

August 2018

Area Delimited by Counties Coal, Garvin, Murray, Pontotoc



