Ready to Buy or Sell Real Estate



August 2018

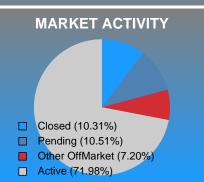
Area Delimited by Counties Coal, Garvin, Murray, Pontotoc



MONTHLY INVENTORY ANALYSIS

Report produced on Sep 12, 2018 for MLS Technology Inc.

Compared	August				
Metrics	2017	2018	+/-%		
Closed Listings	62	53	-14.52%		
Pending Listings	43	54	25.58%		
New Listings	104	84	-19.23%		
Median List Price	126,000	120,000	-4.76%		
Median Sale Price	123,000	115,000	-6.50%		
Median Percent of List Price to Selling Price	95.81%	95.00%	-0.84%		
Median Days on Market to Sale	34.50	41.00	18.84%		
End of Month Inventory	298	370	24.16%		
Months Supply of Inventory	7.77	9.04	16.32%		



Absorption: Last 12 months, an Average of 41 Sales/Month Active Inventory as of August 31, 2018 = 370

Analysis Wrap-Up

Months Supply of Inventory (MSI) Increases

The total housing inventory at the end of August 2018 rose 24.16% to 370 existing homes available for sale. Over the last 12 months this area has had an average of 41 closed sales per month. This represents an unsold inventory index of 9.04 MSI for this period.

Median Sale Price Falling

According to the preliminary trends, this market area has experienced some downward momentum with the decline of Median Price this month. Prices dipped 6.50% in August 2018 to \$115,000 versus the previous year at \$123,000.

Median Days on Market Lengthens

The median number of 41.00 days that homes spent on the market before selling increased by 6.50 days or 18.84% in August 2018 compared to last year's same month at 34.50 DOM.

Sales Success for August 2018 is Positive

Overall, with Median Prices falling and Days on Market increasing, the Listed versus Closed Ratio finished strong this month.

There were 84 New Listings in August 2018, down 19.23% from last year at 104. Furthermore, there were 53 Closed Listings this month versus last year at 62, a -14.52% decrease.

Closed versus Listed trends yielded a 63.1% ratio, up from previous year's, August 2017, at 59.6%, a 5.84% upswing. This will certainly create pressure on an increasing Month's Supply of Inventory (MSI) in the months to come.

What's in this Issue

Closed Listings	1
Pending Listings	2
New Listings	3
Inventory	4
Months Supply of Inventory	5
Median Days on Market to Sale	6
Median List Price at Closing	7
Median Sale Price at Closing	8
Median Percent of List Price to Selling Price	9
Market Summary	10

Real Estate is Local

Consumers Should Consult with a REALTOR®

Buying or selling real estate, for a majority of consumers, is one of the most important decisions they will make. Choosing a real estate professional continues to be a vital part of this process.

Identify a Professional to Manage the Procedure

REALTORS® are well-informed about critical factors that affect your specific market area - such as changes in market conditions, consumer attitudes and interest rates.

Are You Ready to Buy or Sell Real Estate?

Contact an experienced REALTOR®

Visit www.tulsarealtors.com to find a REALTOR® today.



Area Delimited by Counties Coal, Garvin, Murray, Pontotoc



2018

327

1 Year

+2.19%

2 Year +16.37%


CLOSED LISTINGS

Report produced on Sep 12, 2018 for MLS Technology Inc.





Oct 2014 = 1Closed Listings this month at 53, above the 5 yr AUG



CLOSED LISTINGS & BEDROOMS DISTRIBUTION BY PRICE

	Distribution of	Closed Listings by Price F	Range	%	MDOM	1-2 Beas	3 Beas	4 Beas	5+ Beas
\$30,000 and less	4			7.55%	69.5	1	2	1	0
\$30,001 \$50,000	5			9.43%	18.0	3	2	0	0
\$50,001 \$80,000	9			16.98%	27.0	3	4	2	0
\$80,001 \$130,000	14			26.42%	79.5	7	5	2	0
\$130,001 \$180,000	- u			16.98%	28.0	0	8	1	0
\$180,001 \$260,000	b			11.32%	103.5	1	4	1	0
\$260,001 and up	6			11.32%	93.5	0	2	3	1
Total Close	ed Units	53				15	27	10	1
Total Close	ed Volume	7,026,919		100%	41.0	1.32M	3.58M	1.79M	335.00K
Median Clo	osed Price	\$115,000				\$81,500	\$131,500	\$137,500	\$335,000

Contact: MLS Technology Inc.

Ready to Buy or Sell Real Estate?

Phone: 918-663-7500

Email: support@mlstechnology.com

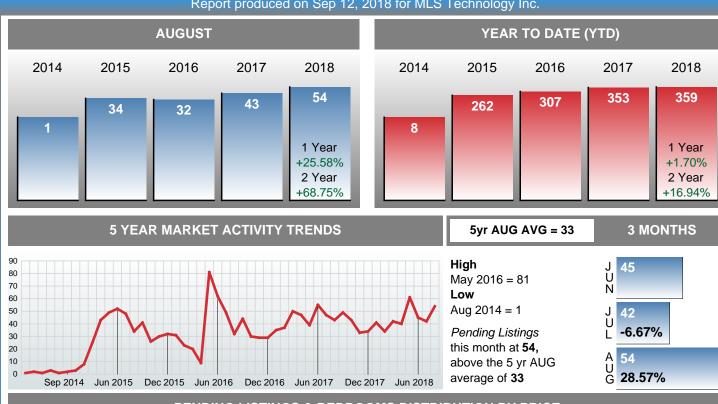


Area Delimited by Counties Coal, Garvin, Murray, Pontotoc



PENDING LISTINGS

Report produced on Sep 12, 2018 for MLS Technology Inc.



PENDING LISTINGS & BEDROOMS DISTRIBUTION BY PRICE

	D: () ()	D. F. Life J. Di. D.	0/	MDOM	400	0.0	4.5	5 D I
	Distribution of	Pending Listings by Price Range	%	MDOM	1-2 Beds	3 Beds	4 Beds	5+ Beds
\$30,000 and less	3		5.56%	50.0	2	0	1	0
\$30,001 \$60,000	8		14.81%	36.0	3	5	0	0
\$60,001 \$80,000	5		9.26%	63.0	2	1	2	0
\$80,001 \$140,000	18		33.33%	38.5	6	10	2	0
\$140,001 \$180,000	7		12.96%	28.0	1	4	2	0
\$180,001 \$290,000	6		11.11%	71.0	0	5	1	0
\$290,001 and up	7		12.96%	20.0	1	2	3	1
Total Pend	ng Units	54			15	27	11	1
Total Pend	ng Volume	8,661,000	100%	36.5	2.38M	3.80M	1.98M	499.90K
Median List	ing Price	\$107,450			\$84,000	\$127,500	\$159,900	\$499,900

Contact: MLS Technology Inc.

Ready to Buy or Sell Real Estate?

Phone: 918-663-7500

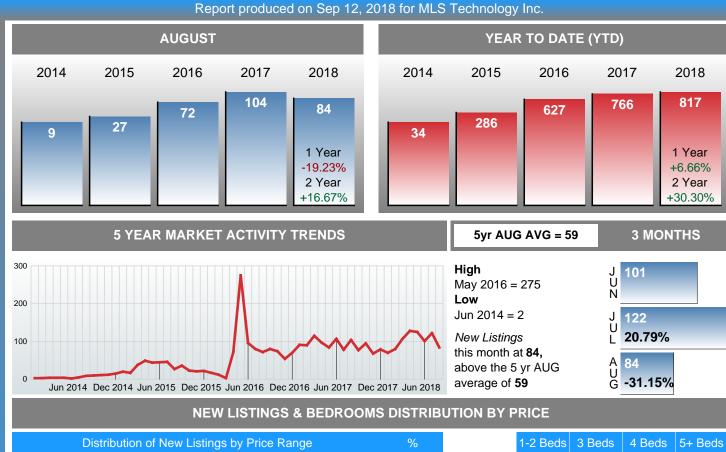
Email: support@mlstechnology.com



Area Delimited by Counties Coal, Garvin, Murray, Pontotoc



NEW LISTINGS



		NEW LISTINGS & BE	EDKOOMS DIST	RIBUTION BY PI	RICE			
[Distribution of New	Listings by Price Range	%		1-2 Beds	3 Beds	4 Beds	
\$30,000 and less	4		4.70	5%	3	0	1	
\$30,001 \$60,000	12		14.29	9%	6	6	0	
\$60,001 \$80,000	7		8.33	3%	2	3	2	
\$80,001 \$140,000	29		34.52	2%	3	22	4	
\$140,001 \$220,000	13		15.48	3%	1	9	2	
\$220,001 \$330,000	10		11.90	0%	0	5	5	
\$330,001 and up	9		10.7	%	1	3	3	
Total New Liste	ed Units	84			16	48	17	
Total New Liste	ed Volume	15,831,687	1009	6	1.41M	9.60M	3.75M	
Median New Li	sted Listing Price	\$126,250			\$39,700	\$126,250	\$159,500	\$

Contact: MLS Technology Inc.

Ready to Buy or Sell Real Estate?

Phone: 918-663-7500

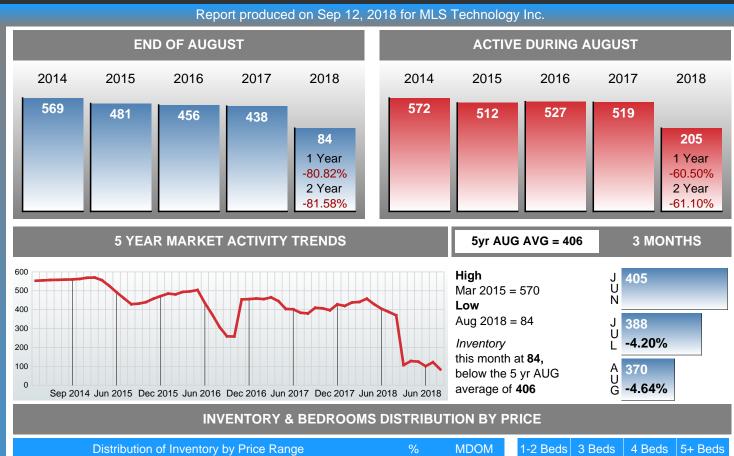
Email: support@mlstechnology.com



Area Delimited by Counties Coal, Garvin, Murray, Pontotoc



ACTIVE INVENTORY



\$30,000 and less	23		6.22%	112.0	22	1	0	0
\$30,001 \$60,000	59		15.95%	50.0	40	19	0	0
\$60,001 \$90,000	49		13.24%	60.0	23	20	6	0
\$90,001 \$170,000	98		26.49%	65.0	20	60	15	3
\$170,001 \$240,000	55		14.86%	71.0	7	35	11	2
\$240,001 \$360,000	50		13.51%	86.0	11	17	20	2
\$360,001 and up	36		9.73%	87.5	10	11	9	6
Total Active Inventory by Units		370			133	163	61	13
Total Active Inventory by Volume		72,569,057	100%	74.0	19.79M	31.37M	15.62M	5.79M
Median Active	e Inventory Listing Price	\$139,900			\$65,000	\$144,900	\$229,000	\$335,000

Contact: MLS Technology Inc.

Ready to Buy or Sell Real Estate?

Phone: 918-663-7500

Email: support@mlstechnology.com

MSI FOR AUGUST



August 2018

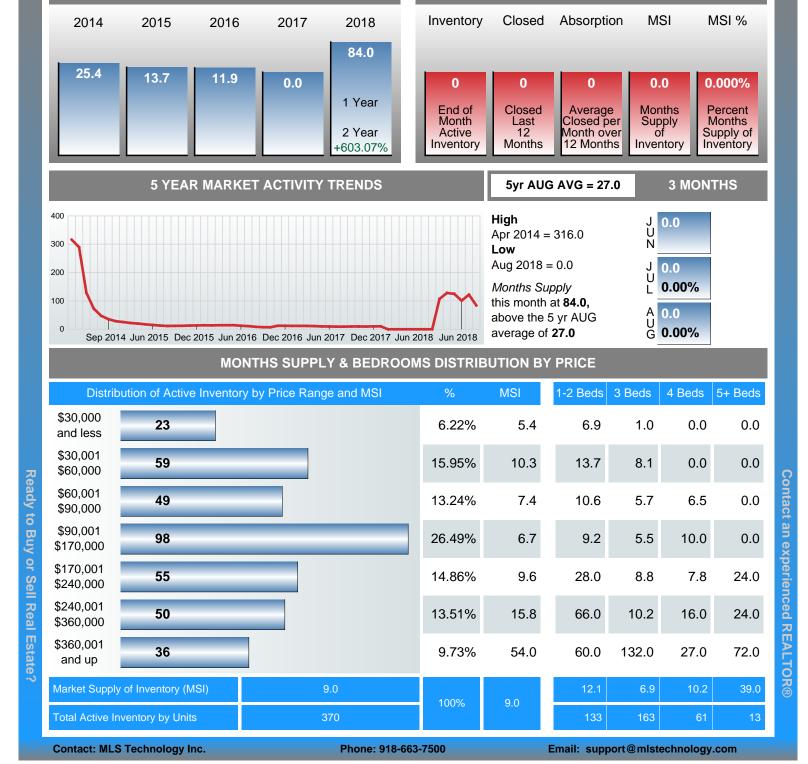
Area Delimited by Counties Coal, Garvin, Murray, Pontotoc



INDICATORS FOR AUGUST 2018

MONTHS SUPPLY of INVENTORY (MSI)

Report produced on Sep 12, 2018 for MLS Technology Inc.



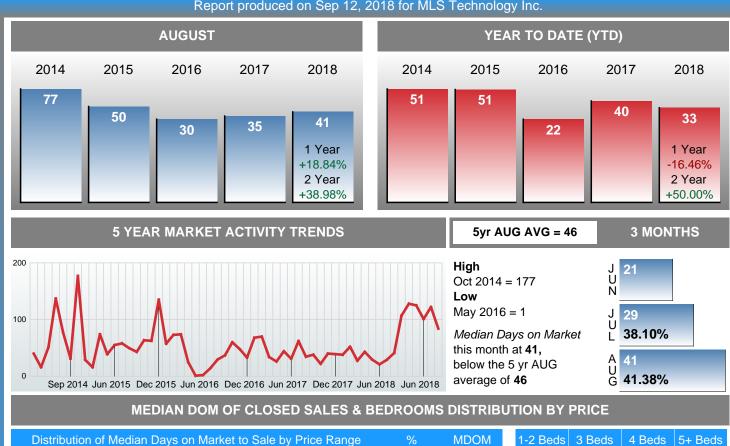


Area Delimited by Counties Coal, Garvin, Murray, Pontotoc



MEDIAN DAYS ON MARKET TO SALE

Report produced on Sep 12, 2018 for MLS Technology Inc.



Distribution	on of Median	Days on Market to Sale by P	Price Range	%	MDOM	1-2 Beds	3 Beds	4 Beds	5+ Beds
\$30,000 and less	4			7.55%	69.5	75.0	85.0	7.0	0.0
\$30,001 \$50,000	5			9.43%	18.0	31.0	17.0	0.0	0.0
\$50,001 \$80,000	9			16.98%	27.0	25.0	28.0	51.5	0.0
\$80,001 \$130,000	14			26.42%	79.5	32.0	82.0	41.5	0.0
\$130,001 \$180,000	9			16.98%	28.0	0.0	29.5	28.0	0.0
\$180,001 \$260,000	6			11.32%	103.5	1.0	103.5	171.0	0.0
\$260,001 and up	6			11.32%	93.5	0.0	59.0	109.0	105.0
Median Close	d DOM	41.0				31.0	50.0	64.5	105.0
Total Closed I	Units	53		100%	41.0	15	27	10	1
Total Closed \	Volume	7,026,919				1.32M	3.58M	1.79M	335.00K

Contact: MLS Technology Inc.

Ready to Buy or Sell Real Estate?

Phone: 918-663-7500

Email: support@mlstechnology.com



Area Delimited by Counties Coal, Garvin, Murray, Pontotoc



MEDIAN LIST PRICE AT CLOSING

Report produced on Sep 12, 2018 for MLS Technology Inc.



Distribu	ition of Media	an List Price at Closing by Price Range	%	MLPrice	1-2 Beds	3 Beds	4 Beds	5+ Beds
\$30,000 and less	2		3.77%	20,750	0	17,000	24,500	0
\$30,001 \$50,000	5		9.43%	39,000	39,000	43,850	0	0
\$50,001 \$80,000	9		16.98%	69,900	69,950	60,700	79,500	0
\$80,001 \$130,000	14		26.42%	112,400	109,900	119,500	107,000	0
\$130,001 \$180,000	11		20.75%	147,900	145,000	147,900	159,900	0
\$180,001 \$260,000	6		11.32%	234,750	250,000	217,250	251,000	0
\$260,001 and up	6		11.32%	327,450	0	310,560	319,900	335,000
Median List P	rice	120,000			84,900	139,000	142,450	335,000
Total Closed Units 53		53	100%	120,000	15	27	10	1
Total Closed \	Volume	7,412,770			1.43M	3.79M	1.85M	335.00K

Contact: MLS Technology Inc.

Ready to Buy or Sell Real Estate?

Phone: 918-663-7500

Email: support@mlstechnology.com



Ready to Buy or Sell Real Estate?

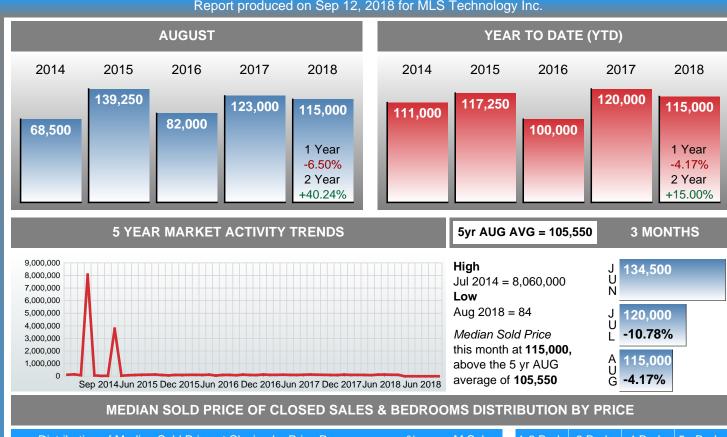
August 2018

Area Delimited by Counties Coal, Garvin, Murray, Pontotoc



MEDIAN SOLD PRICE AT CLOSING

Report produced on Sep 12, 2018 for MLS Technology Inc.



Distribu	tion of Media	n Sold Price at Closing by Price Range	%	M Sale	1-2 Beds	3 Beds	4 Beds	5+ Beds
\$30,000 and less	4		7.55%	26,935	30,000	22,760	24,500	0
\$30,001 \$50,000	5		9.43%	41,000	37,500	48,750	0	0
\$50,001 \$80,000	9		16.98%	60,000	71,000	59,950	66,750	0
\$80,001 \$130,000	14		26.42%	110,000	109,900	115,000	102,500	0
\$130,001 \$180,000	9		16.98%	142,500	0	142,250	155,000	0
\$180,001 \$260,000	6		11.32%	223,500	250,000	206,000	241,000	0
\$260,001 and up	6		11.32%	325,000	0	304,000	315,000	335,000
Median Sold	Price	115,000			81,500	131,500	137,500	335,000
Total Closed	Units	53	100%	115,000	15	27	10	1
Total Closed	Volume	7,026,919			1.32M	3.58M	1.79M	335.00K

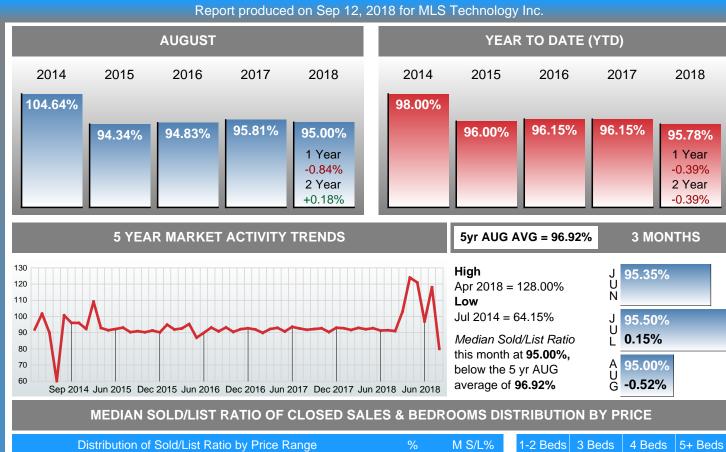
Phone: 918-663-7500 **Contact: MLS Technology Inc.** Email: support@mlstechnology.com



Area Delimited by Counties Coal, Garvin, Murray, Pontotoc



MEDIAN PERCENT OF SELLING PRICE TO LISTING PRICE



	Distribution o	f Sold/List Ratio by Price I	Range	%	M S/L%	1-2 Beds	3 Beds	4 Beds	5+ Beds
\$30,000 and less	4			7.55%	86.35%	76.92%	86.35%	100.00%	0.00%
\$30,001 \$50,000	5			9.43%	90.91%	90.36%	93.05%	0.00%	0.00%
\$50,001 \$80,000	9			16.98%	93.02%	85.78%	93.17%	83.88%	0.00%
\$80,001 \$130,000	14			26.42%	93.59%	95.43%	88.53%	95.75%	0.00%
\$130,001 \$180,000	9			16.98%	96.94%	0.00%	98.01%	96.94%	0.00%
\$180,001 \$260,000	6			11.32%	96.30%	100.00%	94.80%	96.02%	0.00%
\$260,001 and up	6			11.32%	98.67%	0.00%	97.59%	98.47%	100.00%
Median Solo	/List Ratio	95.00%				91.67%	94.04%	96.91%	100.00%
Total Closed	I Units	53		100%	95.00%	15	27	10	1
Total Closed	l Volume	7,026,919				1.32M	3.58M	1.79M	335.00K

Contact: MLS Technology Inc.

Ready to Buy or Sell Real Estate?

Phone: 918-663-7500

Email: support@mlstechnology.com

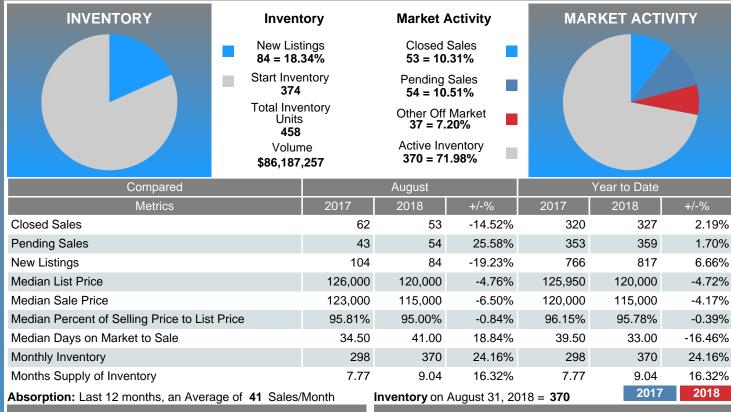


Area Delimited by Counties Coal, Garvin, Murray, Pontotoc

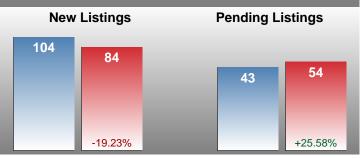


MARKET SUMMARY

Report produced on Sep 12, 2018 for MLS Technology Inc.



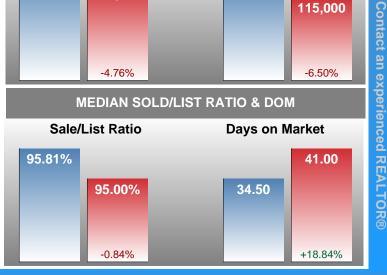








Ready to Buy or Sell Real Estate?



Phone: 918-663-7500 Email: support@mlstechnology.com