

Area Delimited by Counties Creek, Okmulgee, Osage, Pawnee, Rogers, Tulsa, Wagoner



MONTHLY INVENTORY ANALYSIS

Report produced on Feb 13, 2018 for Greater Tulsa Association of REALTORS

Compared	January			MARKET ACTIVITY
Metrics	2017	2018	+/-%	
Closed Listings	838	859	2.51%	
Pending Listings	1,194	1,301	8.96%	
New Listings	2,086	2,029	-2.73%	
Average List Price	185,838	182,473	-1.81%	
Average Sale Price	178,971	176,376	-1.45%	
Average Percent of List Price to Selling Price	97.07%	96.45%	-0.64%	Closed (10.60%)
Average Days on Market to Sale	49.06	49.54	0.98%	Pending (16.05%)
End of Month Inventory	4,941	5,302	7.31%	Other OffMarket (7.94%)
Months Supply of Inventory	4.12	4.36	5.80%	□ Active (65.41%)

Absorption: Last 12 months, an Average of 1,217 Sales/Month Active Inventory as of January 31, 2018 = 5,302

Analysis Wrap-Up

Months Supply of Inventory (MSI) Increases

The total housing inventory at the end of January 2018 rose 7.31% to 5,302 existing homes available for sale. Over the last 12 months this area has had an average of 1.217 closed sales per month. This represents an unsold inventory index of 4.36 MSI for this period.

Average Sale Price Falling

Ready to Buy or Sell Real Estate

According to the preliminary trends, this market area has experienced some downward momentum with the decline of Average Price this month. Prices dipped 1.45% in January 2018 to \$176,376 versus the previous year at \$178,971.

Average Days on Market Lengthens

The average number of 49.54 days that homes spent on the market before selling increased by 0.48 days or 0.98% in January 2018 compared to last year's same month at 49.06 DOM.

Sales Success for January 2018 is Positive

Overall, with Average Prices falling and Days on Market increasing, the Listed versus Closed Ratio finished strong this month.

There were 2,029 New Listings in January 2018, down 2.73% from last year at 2,086. Furthermore, there were 859 Closed Listings this month versus last year at 838, a 2.51% increase.

Closed versus Listed trends yielded a 42.3% ratio, up from previous year's, January 2017, at 40.2%, a 5.39% upswing. This will certainly create pressure on an increasing Month's Supply of Inventory (MSI) in the months to come.

What's in this Issue		
Closed Listings	1	
Pending Listings	2	
New Listings	3	
Inventory	4	
Months Supply of Inventory		
Average Days on Market to Sale		
Average List Price at Closing		
Average Sale Price at Closing	8	
Average Percent of List Price to Selling Price	9	
Market Summary	10	

Real Estate is Local

Consumers Should Consult with a REALTOR®

Buving or selling real estate, for a majority of consumers, is one of the most important decisions they will make. Choosing a real estate professional continues to be a vital part of this process.

Identify a Professional to Manage the Procedure

REALTORS® are well-informed about critical factors that affect your specific market area - such as changes in market conditions, consumer attitudes and interest rates.

Are You Ready to Buy or Sell Real Estate?

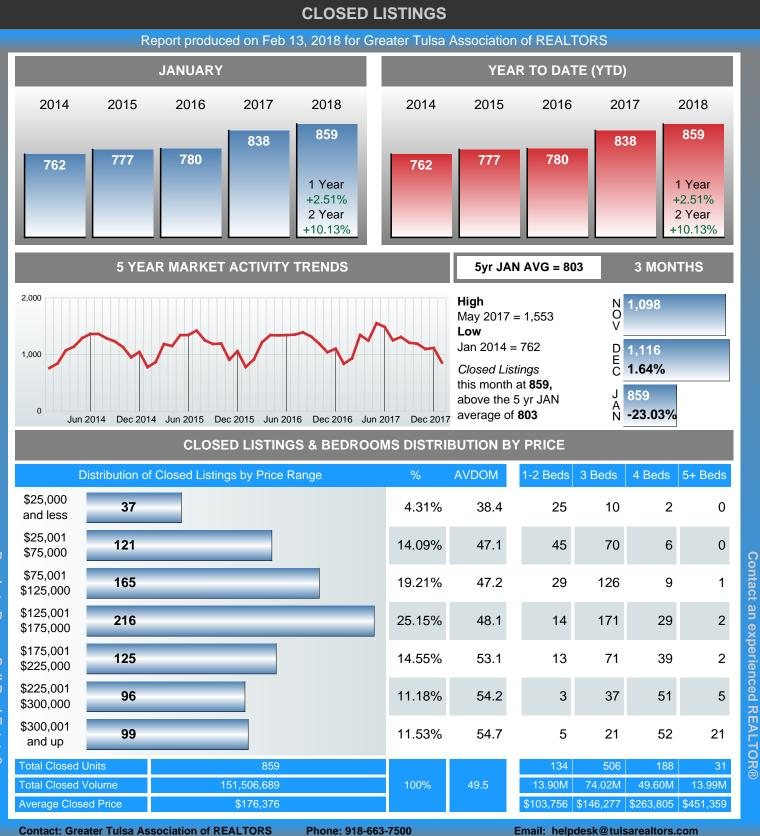
Contact an experienced REALTOR®

Visit www.tulsarealtors.com to find a REALTOR® today.



Area Delimited by Counties Creek, Okmulgee, Osage, Pawnee, Rogers, Tulsa, Wagoner

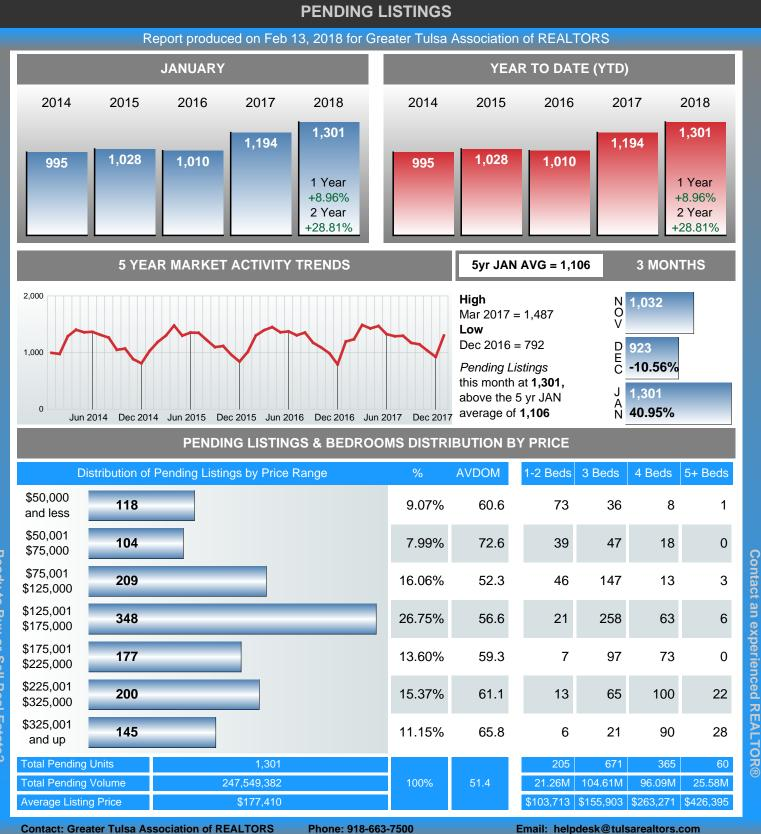






Area Delimited by Counties Creek, Okmulgee, Osage, Pawnee, Rogers, Tulsa, Wagoner

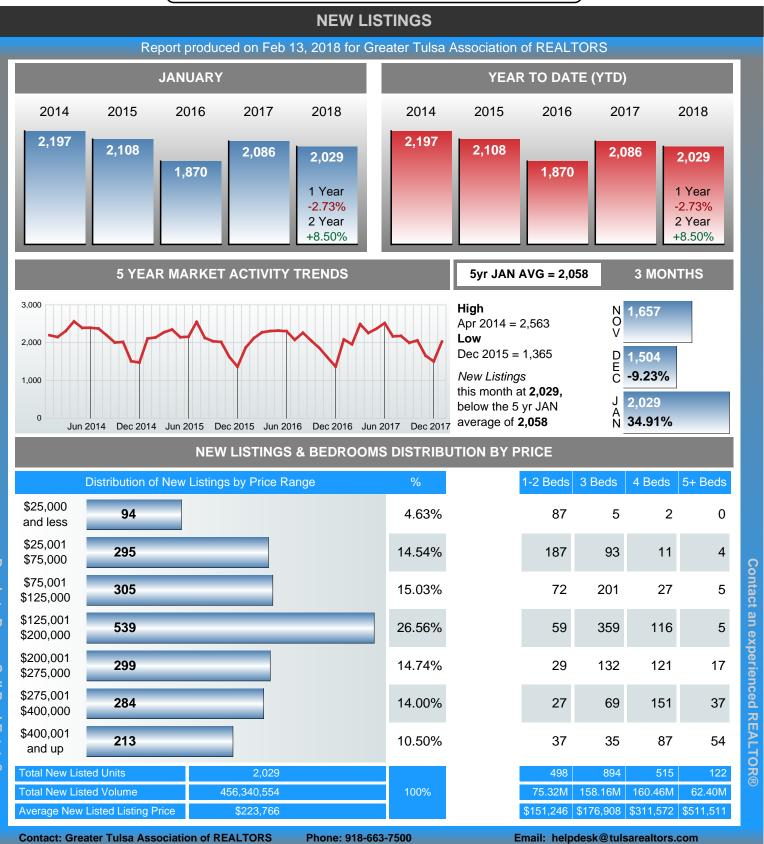






Area Delimited by Counties Creek, Okmulgee, Osage, Pawnee, Rogers, Tulsa, Wagoner

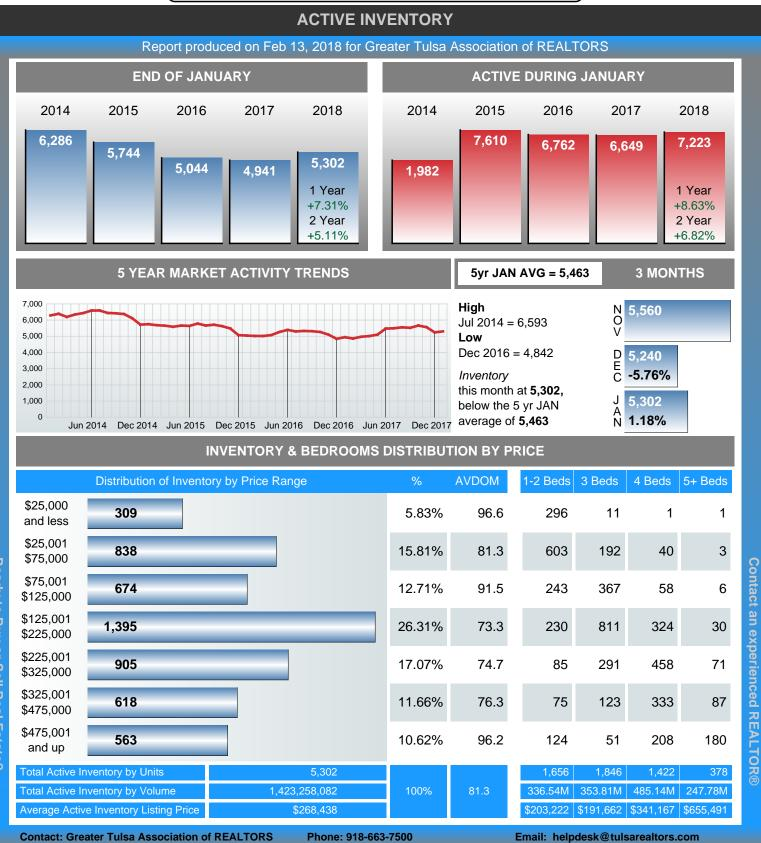






Area Delimited by Counties Creek, Okmulgee, Osage, Pawnee, Rogers, Tulsa, Wagoner

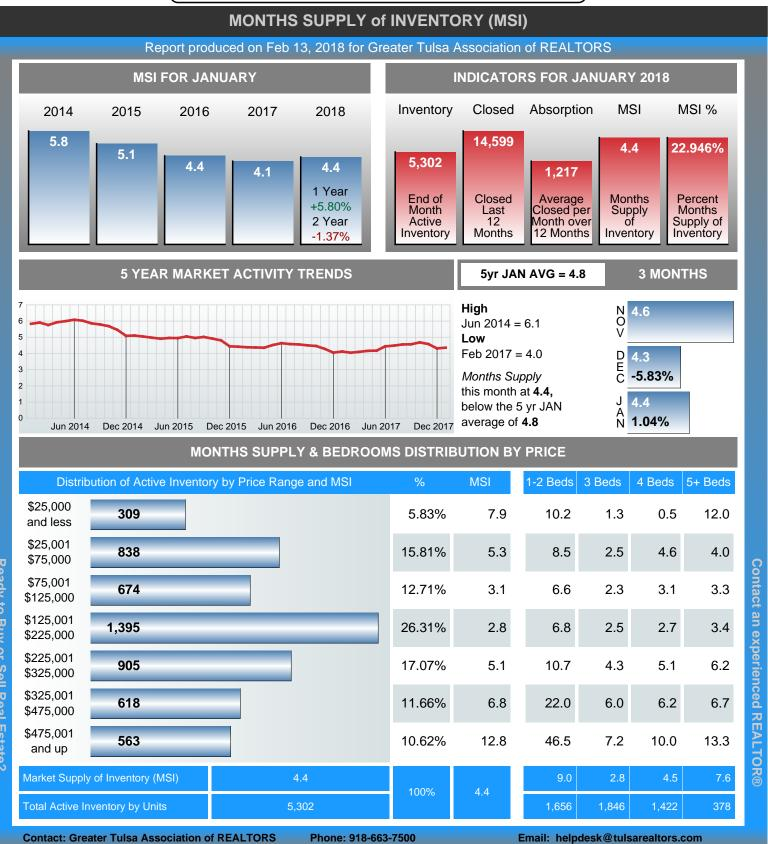






Area Delimited by Counties Creek, Okmulgee, Osage, Pawnee, Rogers, Tulsa, Wagoner

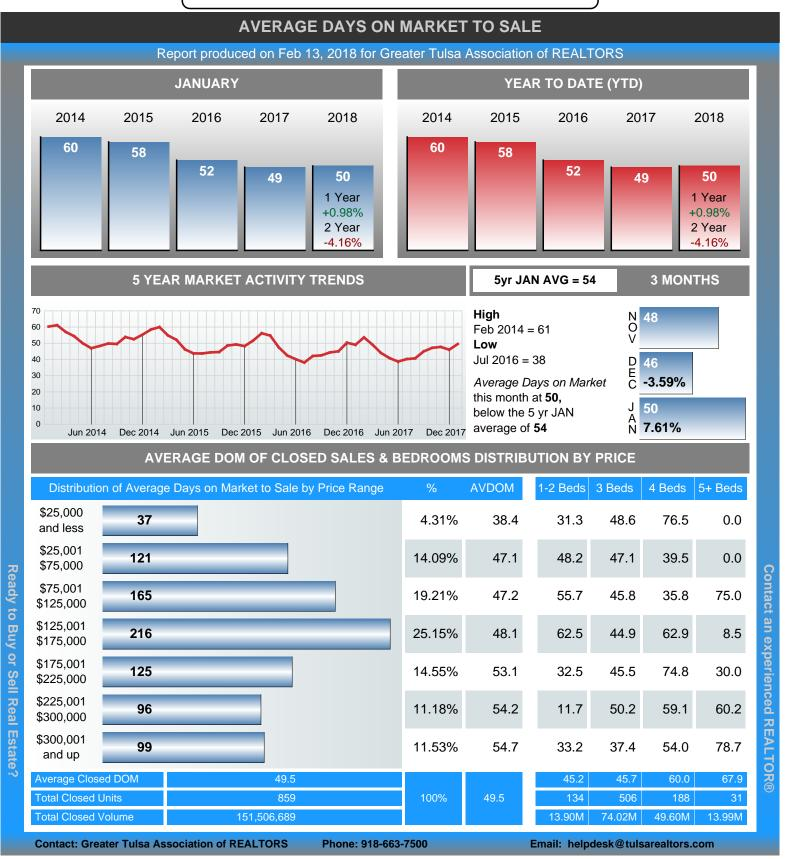






Area Delimited by Counties Creek, Okmulgee, Osage, Pawnee, Rogers, Tulsa, Wagoner

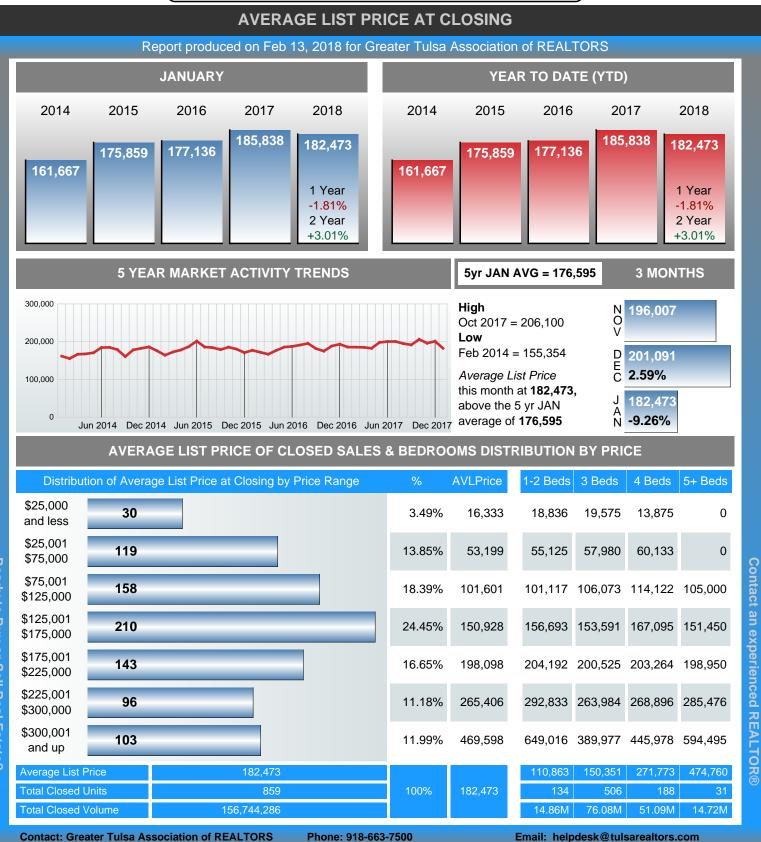






Area Delimited by Counties Creek, Okmulgee, Osage, Pawnee, Rogers, Tulsa, Wagoner



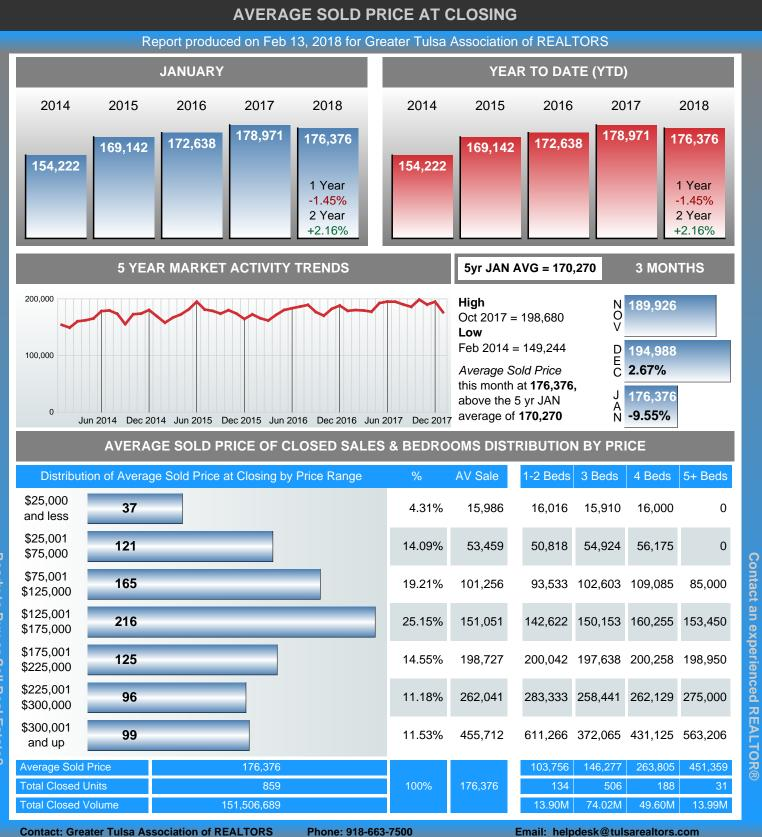


RE

January 2018

Area Delimited by Counties Creek, Okmulgee, Osage, Pawnee, Rogers, Tulsa, Wagoner

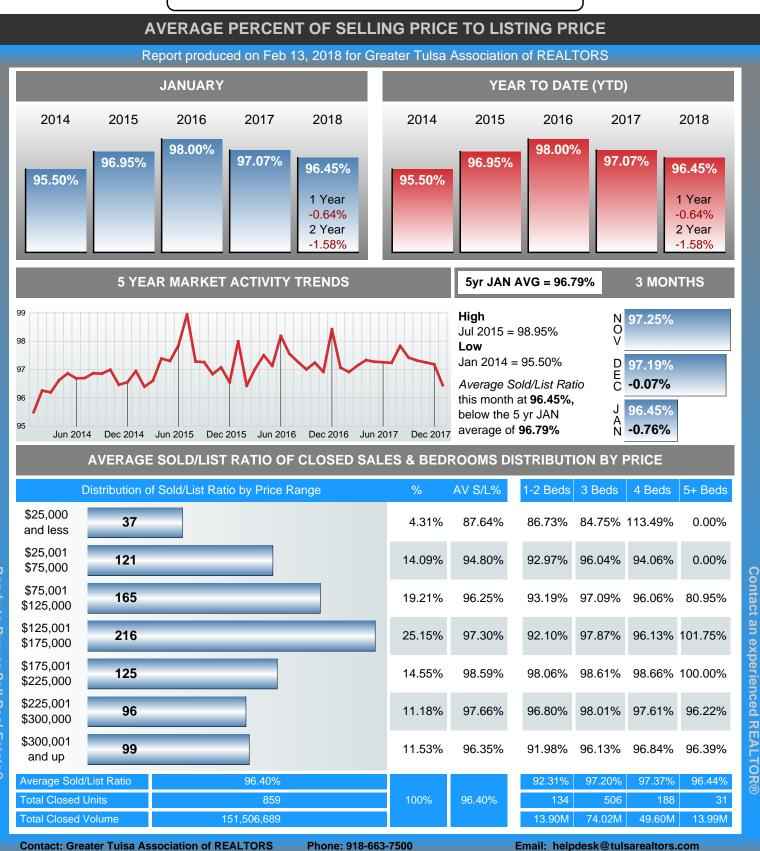






Area Delimited by Counties Creek, Okmulgee, Osage, Pawnee, Rogers, Tulsa, Wagoner







Area Delimited by Counties Creek, Okmulgee, Osage, Pawnee, Rogers, Tulsa, Wagoner



