

Area Delimited by Counties Haskell, Latimer, Leflore, Mcintosh, Pittsburg, Pushmataha



#### MONTHLY INVENTORY ANALYSIS

Report produced on Feb 13, 2018 for Greater Tulsa Association of REALTORS

Compared	January			MARKET ACTIVITY
Metrics	2017	2018	+/-%	
Closed Listings	64	88	37.50%	
Pending Listings	73	103	41.10%	
New Listings	314	312	-0.64%	
Median List Price	69,450	79,000	13.75%	
Median Sale Price	61,500	77,000	25.20%	
Median Percent of List Price to Selling Price	95.47%	94.63%	-0.88%	Closed (5.40%)
Median Days on Market to Sale	47.50	74.50	56.84%	Pending (6.32%)
End of Month Inventory	1,165	1,229	5.49%	Other OffMarket (12.83%)
Months Supply of Inventory	14.64	14.24	-2.75%	□ Active (75.45%)

Absorption: Last 12 months, an Average of **86** Sales/Month Active Inventory as of January 31, 2018 = **1,229** 

#### **Analysis Wrap-Up**

#### Months Supply of Inventory (MSI) Increases

The total housing inventory at the end of January 2018 rose **5.49%** to 1,229 existing homes available for sale. Over the last 12 months this area has had an average of 86 closed sales per month. This represents an unsold inventory index of **14.24** MSI for this period.

#### Median Sale Price Going Up

Ready to Buy or Sell Real Estate

According to the preliminary trends, this market area has experienced some upward momentum with the increase of Median Price this month. Prices went up **25.20%** in January 2018 to \$77,000 versus the previous year at \$61,500.

#### **Median Days on Market Lengthens**

The median number of **74.50** days that homes spent on the market before selling increased by 27.00 days or **56.84%** in January 2018 compared to last year's same month at **47.50** DOM.

#### Sales Success for January 2018 is Positive

Overall, with Median Prices going up and Days on Market increasing, the Listed versus Closed Ratio finished strong this month.

There were 312 New Listings in January 2018, down **0.64%** from last year at 314. Furthermore, there were 88 Closed Listings this month versus last year at 64, a **37.50%** increase.

Closed versus Listed trends yielded a **28.2%** ratio, up from previous year's, January 2017, at **20.4%**, a **38.38%** upswing. This will certainly create pressure on an increasing Month's Supply of Inventory (MSI) in the months to come.

What's in this Issue		
Closed Listings	1	
Pending Listings		
New Listings	3	
Inventory	4	
Months Supply of Inventory		
Median Days on Market to Sale		
Median List Price at Closing		
Median Sale Price at Closing		
Median Percent of List Price to Selling Price		
Market Summary		

#### **Real Estate is Local**

#### **Consumers Should Consult with a REALTOR®**

Buying or selling real estate, for a majority of consumers, is one of the most important decisions they will make. Choosing a real estate professional continues to be a vital part of this process.

#### Identify a Professional to Manage the Procedure

REALTORS® are well-informed about critical factors that affect your specific market area - such as changes in market conditions, consumer attitudes and interest rates.

#### Are You Ready to Buy or Sell Real Estate?

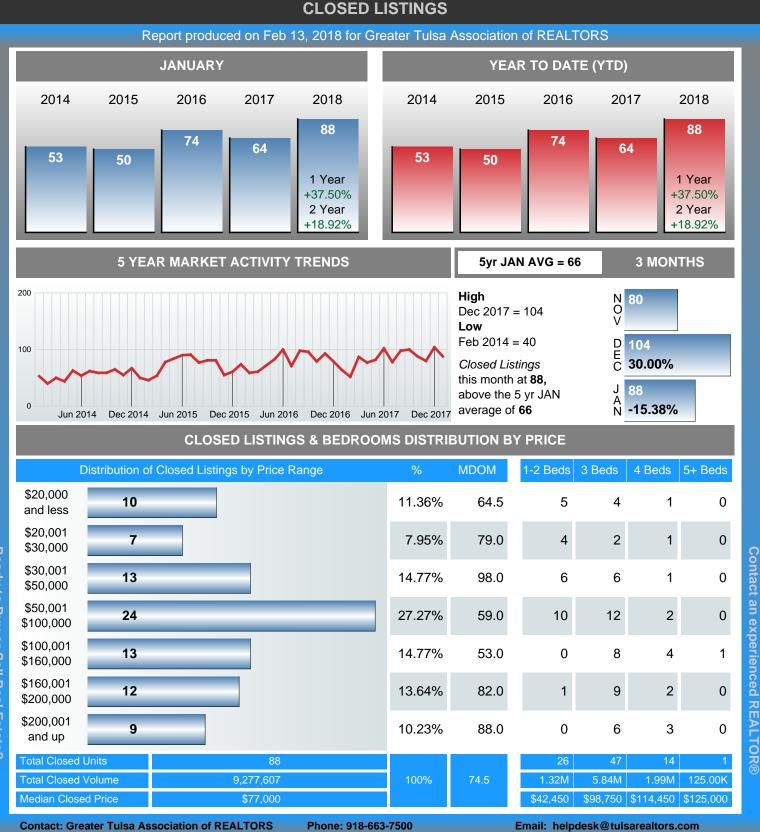
Contact an experienced REALTOR®

Visit www.tulsarealtors.com to find a REALTOR® today.



Area Delimited by Counties Haskell, Latimer, Leflore, Mcintosh, Pittsburg, Pushmataha

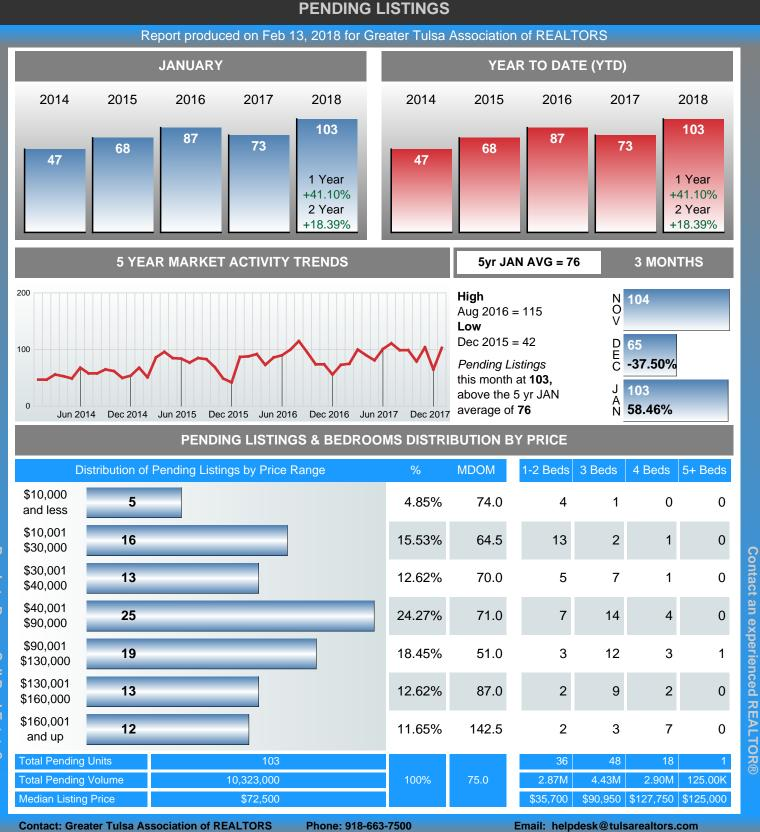






Area Delimited by Counties Haskell, Latimer, Leflore, Mcintosh, Pittsburg, Pushmataha







Area Delimited by Counties Haskell, Latimer, Leflore, Mcintosh, Pittsburg, Pushmataha

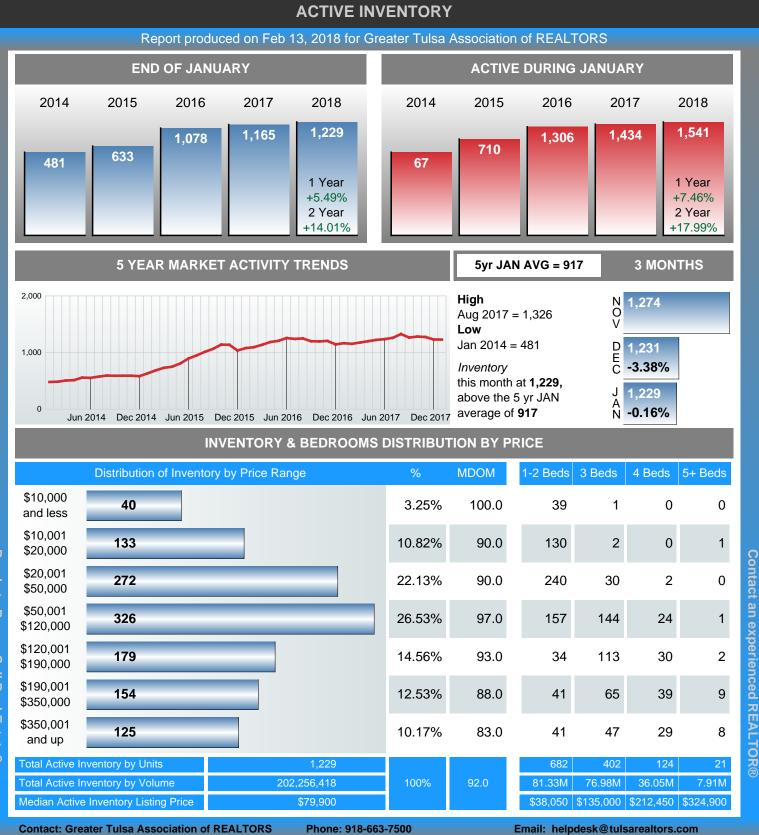






Area Delimited by Counties Haskell, Latimer, Leflore, Mcintosh, Pittsburg, Pushmataha



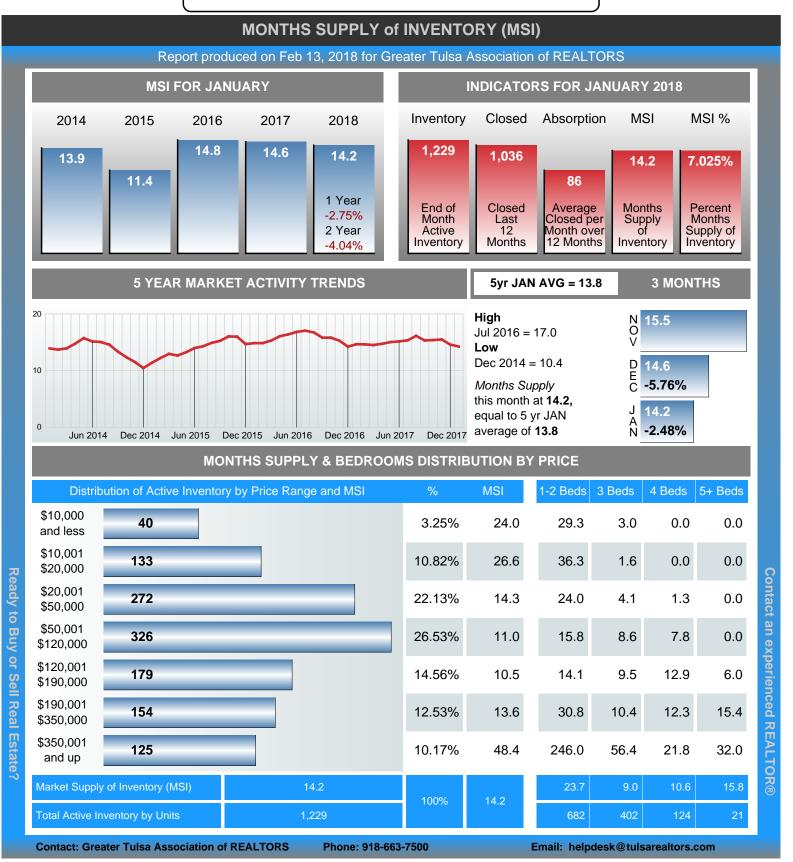




Area Delimited by Counties Haskell, Latimer, Leflore, Mcintosh, Pittsburg, Pushmataha



Page 6 of 11





Area Delimited by Counties Haskell, Latimer, Leflore, Mcintosh, Pittsburg, Pushmataha

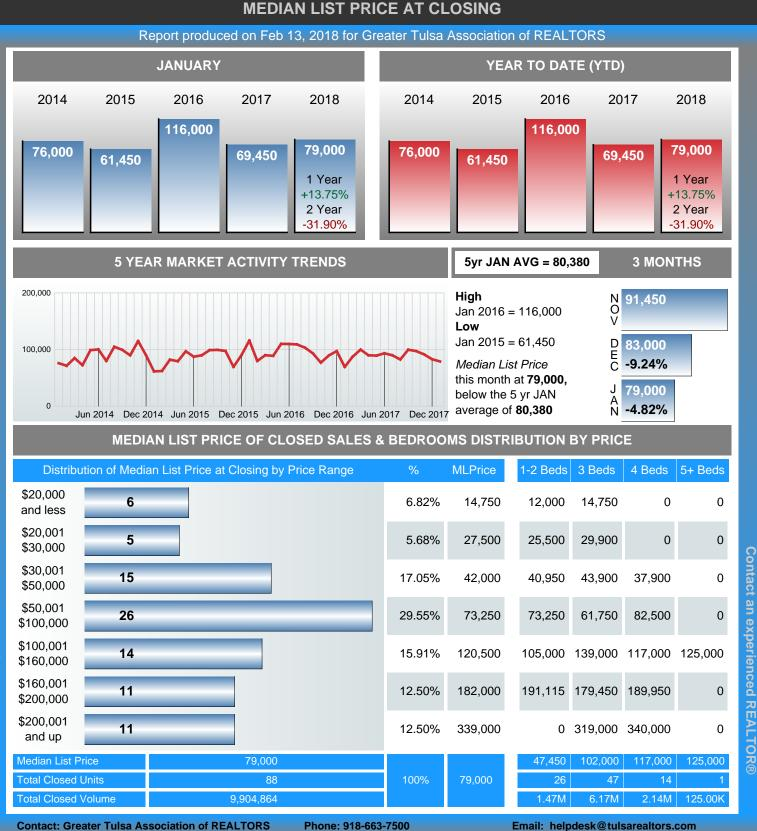






Area Delimited by Counties Haskell, Latimer, Leflore, Mcintosh, Pittsburg, Pushmataha

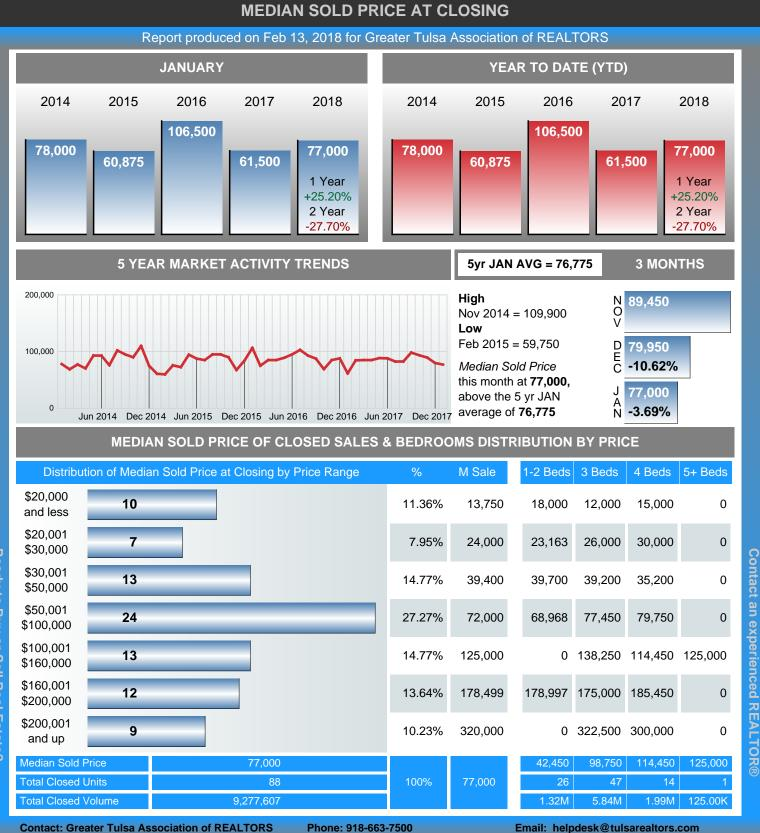






Area Delimited by Counties Haskell, Latimer, Leflore, Mcintosh, Pittsburg, Pushmataha

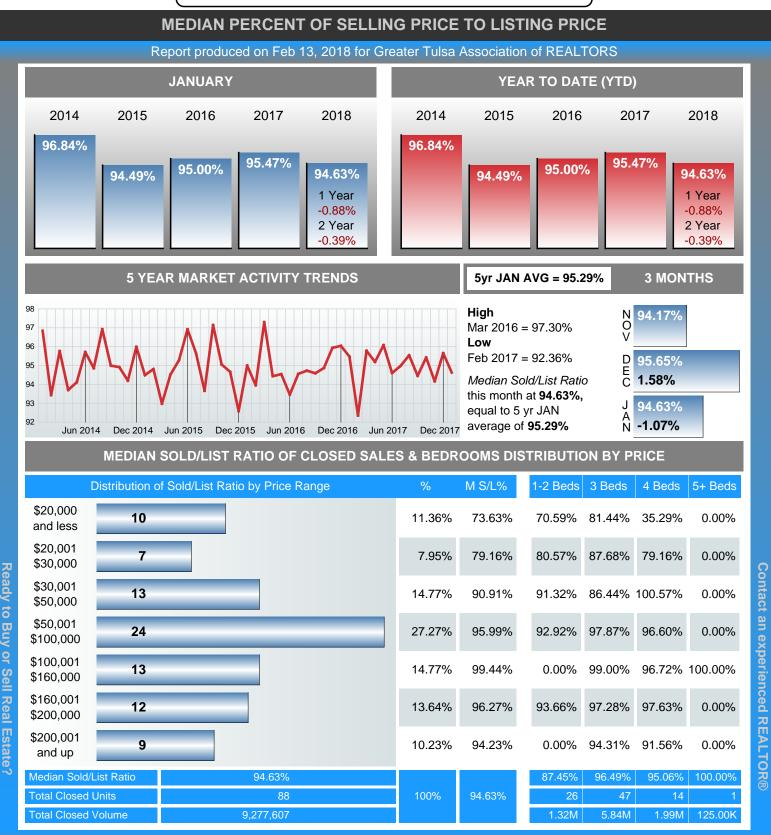






Area Delimited by Counties Haskell, Latimer, Leflore, Mcintosh, Pittsburg, Pushmataha





Phone: 918-663-7500

Reports produced and compiled by RE STATS Inc. Information is deemed reliable but not guaranteed. Does not reflect all market activity.

Email: helpdesk@tulsarealtors.com

# STATS

# January 2018

Area Delimited by Counties Haskell, Latimer, Leflore, Mcintosh, Pittsburg, Pushmataha



