

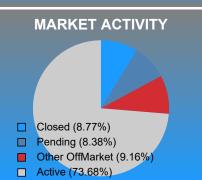


Area Delimited by Counties Coal, Garvin, Murray, Pontotoc

MONTHLY INVENTORY ANALYSIS

Report produced on Aug 13, 2018 for MLS Technology Inc.

Compared		July	
Metrics	2017	2018	+/-%
Closed Listings	45	45	0.00%
Pending Listings	47	43	-8.51%
New Listings	78	122	56.41%
Median List Price	158,500	125,000	-21.14%
Median Sale Price	139,050	120,000	-13.70%
Median Percent of List Price to Selling Price	96.59%	95.50%	-1.13%
Median Days on Market to Sale	62.00	29.00	-53.23%
End of Month Inventory	275	378	37.45%
Months Supply of Inventory	7.47	9.07	21.51%



Absorption: Last 12 months, an Average of 42 Sales/Month Active Inventory as of July 31, 2018 = 378

Analysis Wrap-Up

Months Supply of Inventory (MSI) Increases

The total housing inventory at the end of July 2018 rose 37.45% to 378 existing homes available for sale. Over the last 12 months this area has had an average of 42 closed sales per month. This represents an unsold inventory index of 9.07 MSI for this period.

Median Sale Price Falling

Ready to Buy or Sell Real Estate

According to the preliminary trends, this market area has experienced some downward momentum with the decline of Median Price this month. Prices dipped 13.70% in July 2018 to \$120,000 versus the previous year at \$139,050.

Median Days on Market Shortens

The median number of 29.00 days that homes spent on the market before selling decreased by 33.00 days or 53.23% in July 2018 compared to last year's same month at 62.00 DOM.

Sales Success for July 2018 is Positive

Overall, with Median Prices falling and Days on Market decreasing, the Listed versus Closed Ratio finished weak this month.

There were 122 New Listings in July 2018, up 56.41% from last year at 78. Furthermore, there were 45 Closed Listings this month versus last year at 45, a 0.00% decrease.

Closed versus Listed trends yielded a 36.9% ratio, down from previous year's, July 2017, at 57.7%, a 36.07% downswing. This will certainly create pressure on an increasing Month's Supply of Inventory (MSI) in the months to come.

What's in this Issue

Closed Listings	1
Pending Listings	2
New Listings	3
Inventory	4
Months Supply of Inventory	5
Median Days on Market to Sale	6
Median List Price at Closing	7
Median Sale Price at Closing	8
Median Percent of List Price to Selling Price	9
Market Summary	10

Real Estate is Local

Consumers Should Consult with a REALTOR®

Buving or selling real estate, for a majority of consumers, is one of the most important decisions they will make. Choosing a real estate professional continues to be a vital part of this process.

Identify a Professional to Manage the Procedure

REALTORS® are well-informed about critical factors that affect your specific market area - such as changes in market conditions, consumer attitudes and interest rates.

Are You Ready to Buy or Sell Real Estate?

Contact an experienced REALTOR®

Visit www.tulsarealtors.com to find a REALTOR® today.



Ready to Buy or Sell Real Estate?

July 2018

Area Delimited by Counties Coal, Garvin, Murray, Pontotoc



CLOSED LISTINGS

Report produced on Aug 13, 2018 for MLS Technology Inc.



	Distribution of	f Closed Listings by Price Range	%	MDOM	1-2 Beds	3 Beds	4 Beds	5+ Beds
\$40,000 and less	4		8.89%	27.0	1	3	0	0
\$40,001 \$80,000	6		13.33%	18.5	4	2	0	0
\$80,001 \$90,000	4		8.89%	35.5	0	3	1	0
\$90,001 \$140,000	15		33.33%	22.0	1	14	0	0
\$140,001 \$180,000	5		11.11%	14.0	0	5	0	0
\$180,001 \$260,000	6		13.33%	32.5	1	3	2	0
\$260,001 and up	5		11.11%	68.0	1	3	1	0
Total Close	d Units	45			8	33	4	0
Total Close	d Volume	6,354,125	100%	29.0	922.00K	4.43M	1.00M	0.00B
Median Clo	sed Price	\$120,000			\$55,000	\$121,000	\$225,500	\$0

Phone: 918-663-7500 **Contact: MLS Technology Inc.** Email: support@mlstechnology.com



Area Delimited by Counties Coal, Garvin, Murray, Pontotoc



PENDING LISTINGS

Report produced on Aug 13, 2018 for MLS Technology Inc.



PENDING LISTINGS & BEDROOMS DISTRIBUTION BY PRICE

	Distribution of	Pending Listings by Price Range	%	MDOM	1-2 Beds	3 Beds	4 Beds	5+ Beds
\$40,000 and less	4		9.30%	36.0	2	2	0	0
\$40,001 \$70,000	5		11.63%	41.0	2	3	0	0
\$70,001 \$110,000	7		16.28%	48.0	2	2	3	0
\$110,001 \$130,000			16.28%	12.0	2	4	1	0
\$130,001 \$220,000	11		25.58%	80.0	2	8	1	0
\$220,001 \$250,000	_		11.63%	35.0	2	0	2	1
\$250,001 and up	4		9.30%	93.0	0	2	1	1
Total Pend	ling Units	43			12	21	8	2
Total Pend	ling Volume	6,074,550	100%	56.0	1.32M	2.79M	1.29M	674.50K
Median Lis	sting Price	\$129.000			\$102 500	\$129 900	\$132.000	\$337 250

Contact: MLS Technology Inc.

Ready to Buy or Sell Real Estate?

Phone: 918-663-7500

Email: support@mlstechnology.com



Area Delimited by Counties Coal, Garvin, Murray, Pontotoc



NEW LISTINGS

Report produced on Aug 13, 2018 for MLS Technology Inc.



		NEW Elotinoo a bi						
D	Distribution of New	Listings by Price Range	%		1-2 Beds	3 Beds	4 Beds	Ę
640,000 and less	9		7.38	8%	6	3	0	
640,001 660,000	20		16.39	9%	11	9	0	
\$60,001 \$80,000	12		9.84	.%	7	4	1	
\$80,001 \$150,000	35		28.69	1%	12	16	7	
\$150,001 \$200,000	17		13.93	8%	3	10	3	
\$200,001 \$290,000	16		13.1	%	0	8	8	
\$290,001 and up	13		10.66	5%	7	4	2	
Total New Liste	ed Units	122			46	54	21	
otal New Liste	ed Volume	19,230,185	100%		6.83M	8.06M	4.17M	1
Median New Lis	sted Listing Price	\$122,450			\$74,950	\$135,950	\$199,000	\$

Contact: MLS Technology Inc.

Ready to Buy or Sell Real Estate?

Phone: 918-663-7500

Email: support@mlstechnology.com

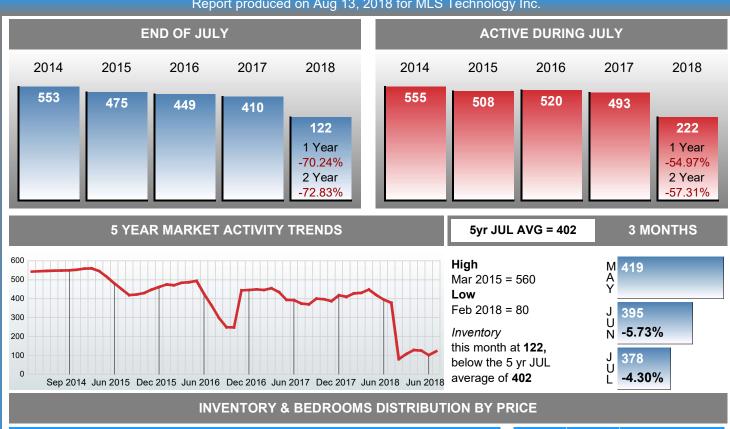


Area Delimited by Counties Coal, Garvin, Murray, Pontotoc



ACTIVE INVENTORY

Report produced on Aug 13, 2018 for MLS Technology Inc.



	Distribution of Invento	ory by Price Range	%	MDOM	1-2 Beds	3 Beds	4 Beds	5+ Beds
\$30,000 and less	25		6.61%	88.0	23	2	0	0
\$30,001 \$50,000	44		11.64%	43.5	36	8	0	0
\$50,001 \$90,000	67		17.72%	61.0	34	29	4	0
\$90,001 \$170,000	98		25.93%	69.0	29	51	16	2
\$170,001 \$240,000	58		15.34%	61.5	7	37	12	2
\$240,001 \$350,000	47		12.43%	74.0	8	18	19	2
\$350,001 and up	39		10.32%	63.0	13	11	9	6
Total Active Inventory by Units 378		378			150	156	60	12
Total Active Inventory by Volume		71,447,033	100%	67.0	22.35M	27.92M	15.53M	5.65M
Median Active	e Inventory Listing Price	\$138,750			\$69,950	\$149,950	\$219,500	\$380,000

Contact: MLS Technology Inc.

Ready to Buy or Sell Real Estate?

Phone: 918-663-7500

Email: support@mlstechnology.com

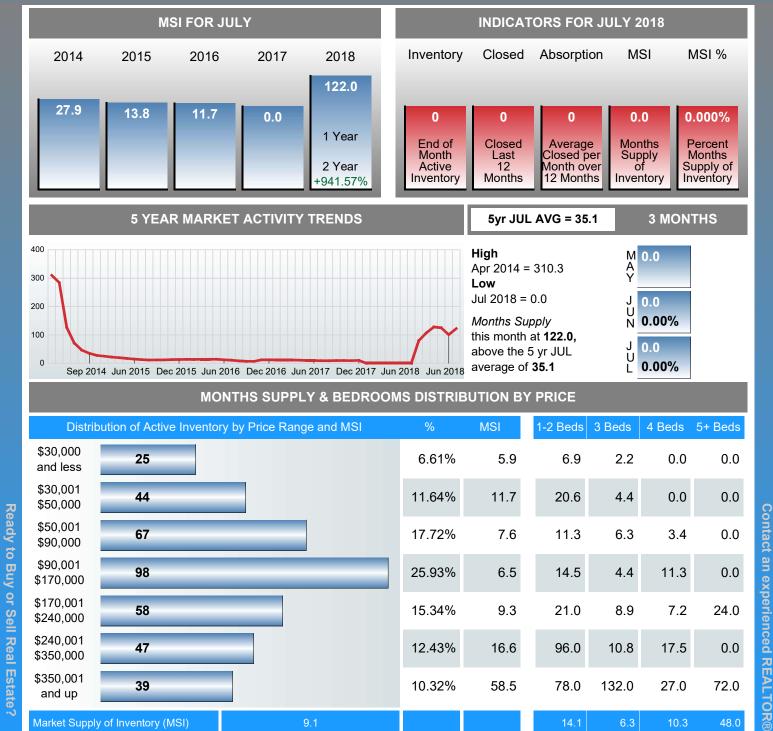


Area Delimited by Counties Coal, Garvin, Murray, Pontotoc



MONTHS SUPPLY of INVENTORY (MSI)

Report produced on Aug 13, 2018 for MLS Technology Inc.



Total Active Inventory by Units Contact: MLS Technology Inc.

Market Supply of Inventory (MSI)

47

39

\$240,001

\$350,000 \$350,001

and up

Phone: 918-663-7500

12.43%

10.32%

100%

16.6

58.5

9.1

96.0

78.0

14.1

Email: support@mlstechnology.com

6.3

10.8

132.0

17.5

27.0

10.3

0.0

72.0

9.1

378

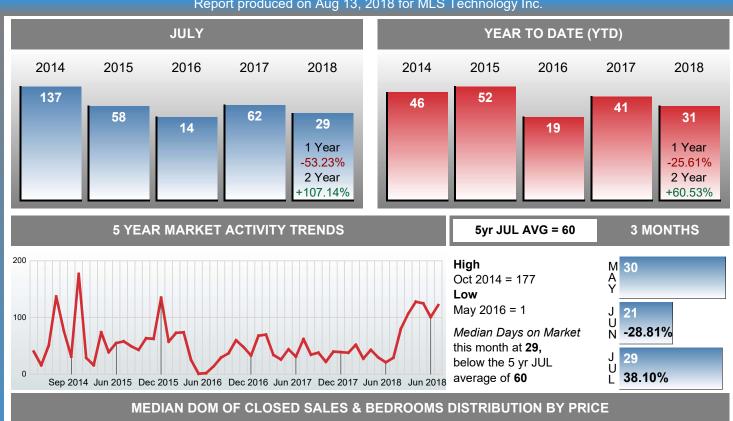


Area Delimited by Counties Coal, Garvin, Murray, Pontotoc



MEDIAN DAYS ON MARKET TO SALE

Report produced on Aug 13, 2018 for MLS Technology Inc.



Distributi	on of Median	Days on Market to Sale by Price Range	%	MDOM	1-2 Beds	3 Beds	4 Beds	5+ Beds
\$40,000 and less	4		8.89%	27.0	38.0	18.0	0.0	0.0
\$40,001 \$80,000	6		13.33%	18.5	16.5	83.0	0.0	0.0
\$80,001 \$90,000	4		8.89%	35.5	0.0	42.0	29.0	0.0
\$90,001 \$140,000	15		33.33%	22.0	9.0	25.0	0.0	0.0
\$140,001 \$180,000	5		11.11%	14.0	0.0	14.0	0.0	0.0
\$180,001 \$260,000	6		13.33%	32.5	35.0	15.0	55.5	0.0
\$260,001 and up	5		11.11%	68.0	284.0	42.0	143.0	0.0
Median Close	ed DOM	29.0			30.5	22.0	55.5	0.0
Total Closed Units 45		100%	29.0	8	33	4		
Total Closed	Volume	6,354,125			922.00K	4.43M	1.00M	0.00B

Contact: MLS Technology Inc.

Ready to Buy or Sell Real Estate?

Phone: 918-663-7500

Email: support@mlstechnology.com



Area Delimited by Counties Coal, Garvin, Murray, Pontotoc



MEDIAN LIST PRICE AT CLOSING

Report produced on Aug 13, 2018 for MLS Technology Inc.



Distribu	ıtion of Media	an List Price at Closing by Price Range	%	MLPrice	1-2 Beds	3 Beds	4 Beds	5+ Beds
\$40,000 and less	4		8.89%	29,490	14,900	29,500	0	0
\$40,001 \$80,000	6		13.33%	59,750	59,750	64,750	0	0
\$80,001 \$90,000	4		8.89%	86,250	0	87,500	84,500	0
\$90,001 \$140,000	12		26.67%	119,900	112,500	119,900	0	0
\$140,001 \$180,000	7		15.56%	155,000	0	155,000	0	0
\$180,001 \$260,000	7		15.56%	215,000	247,700	197,200	239,000	0
\$260,001 and up	5		11.11%	389,000	400,000	318,000	489,500	0
Median List P	rice	125,000			61,200	127,500	239,000	0
Total Closed I	Units	45	100%	125,000	8	33	4	
Total Closed \	Volume	6,701,780			1.01M	4.64M	1.05M	0.00B

Contact: MLS Technology Inc.

Ready to Buy or Sell Real Estate?

Phone: 918-663-7500

Email: support@mlstechnology.com

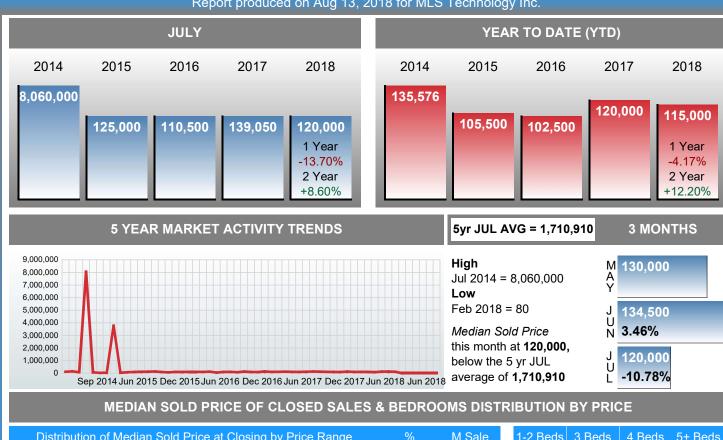


Area Delimited by Counties Coal, Garvin, Murray, Pontotoc



MEDIAN SOLD PRICE AT CLOSING

Report produced on Aug 13, 2018 for MLS Technology Inc.



Distribution of Med	ian Sold Price at Closing by Price Range	%	M Sale	1-2 Beds	3 Beds	4 Beds	5+ Beds
\$40,000 and less		8.89%	21,000	12,000	24,000	0	0
\$40,001 \$80,000 6		13.33%	55,000	55,000	63,575	0	0
\$80,001 \$90,000		8.89%	85,750	0	88,000	82,000	0
\$90,001 \$140,000		33.33%	118,500	110,000	119,250	0	0
\$140,001 \$180,000 5		11.11%	157,225	0	157,225	0	0
\$180,001 \$260,000 6		13.33%	210,500	218,000	199,500	225,500	0
\$260,001 and up 5		11.11%	342,000	376,000	308,250	470,000	0
Median Sold Price	120,000			55,000	121,000	225,500	0
Total Closed Units 45		100%	120,000	8	33	4	
Total Closed Volume	6,354,125			922.00K	4.43M	1.00M	0.00B

Contact: MLS Technology Inc.

Ready to Buy or Sell Real Estate?

Email: support@mlstechnology.com

Contact an experienced REALTOR®

Phone: 918-663-7500

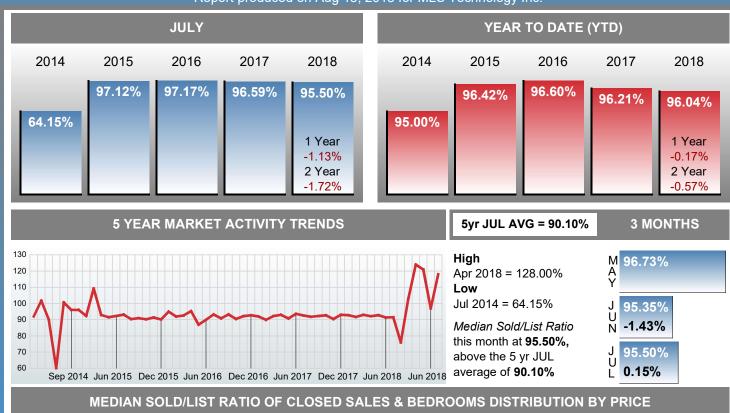


Area Delimited by Counties Coal, Garvin, Murray, Pontotoc



MEDIAN PERCENT OF SELLING PRICE TO LISTING PRICE

Report produced on Aug 13, 2018 for MLS Technology Inc.



	Distribution o	f Sold/List Ratio by Price Range	%	M S/L%	1-2 Beds	3 Beds	4 Beds	5+ Beds
\$40,000 and less	4		8.89%	80.83%	80.54%	81.12%	0.00%	0.00%
\$40,001 \$80,000	6		13.33%	92.05%	89.91%	98.66%	0.00%	0.00%
\$80,001 \$90,000	4		8.89%	99.12%	0.00%	100.00%	97.04%	0.00%
\$90,001 \$140,000	15		33.33%	96.49%	97.78%	96.28%	0.00%	0.00%
\$140,001 \$180,000	5		11.11%	99.83%	0.00%	99.83%	0.00%	0.00%
\$180,001 \$260,000	6		13.33%	95.04%	88.01%	97.43%	94.37%	0.00%
\$260,001 and up	5		11.11%	96.02%	94.00%	96.93%	96.02%	0.00%
Median Solo	l/List Ratio	95.50%			89.91%	96.55%	95.38%	0.00%
Total Closed Units 45		100%	95.50%	8	33	4		
Total Closed	l Volume	6,354,125			922.00K	4.43M	1.00M	0.00B

Contact: MLS Technology Inc.

Ready to Buy or Sell Real Estate?

Phone: 918-663-7500

Email: support@mlstechnology.com

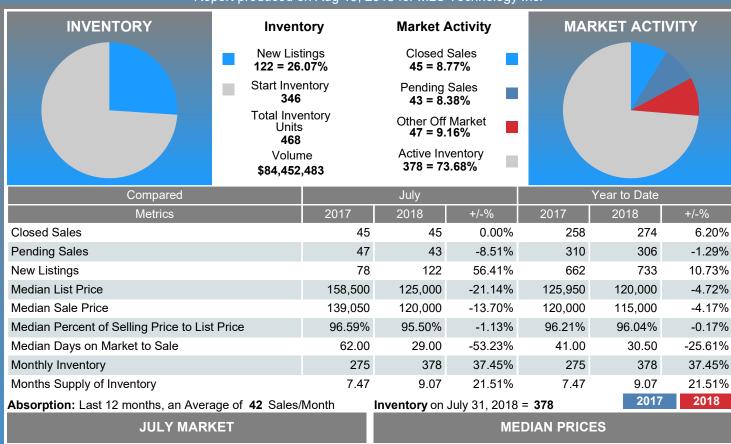


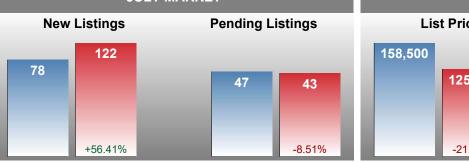
Area Delimited by Counties Coal, Garvin, Murray, Pontotoc

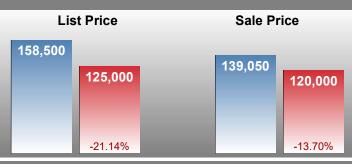


MARKET SUMMARY

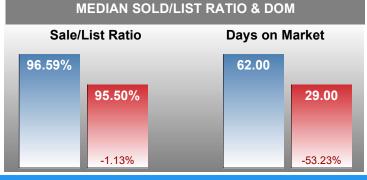
Report produced on Aug 13, 2018 for MLS Technology Inc.











Phone: 918-663-7500 Email: support@mlstechnology.com