

May 2018

Area Delimited by County Of Muskogee



MONTHLY INVENTORY ANALYSIS

Report produced on Jun 11, 2018 for MLS Technology Inc.

Compared		May		MARKET ACTIVITY
Metrics	2017	2018	+/-%	
Closed Listings	54	59	9.26%	
Pending Listings	62	68	9.68%	
New Listings	125	123	-1.60%	
Average List Price	101,494	113,696	12.02%	
Average Sale Price	96,209	109,852	14.18%	
Average Percent of List Price to Selling Price	92.18%	97.61%	5.90%	Closed (11.82%)
Average Days on Market to Sale	49.02	42.83	-12.62%	Pending (13.63%)
End of Month Inventory	356	326	-8.43%	Other OffMarket (9.22%)
Months Supply of Inventory	6.39	5.42	-15.15%	□ Active (65.33%)

Absorption: Last 12 months, an Average of **60** Sales/Month Active Inventory as of May 31, 2018 = **326**

Analysis Wrap-Up

Months Supply of Inventory (MSI) Decreases

The total housing inventory at the end of May 2018 decreased **8.43%** to 326 existing homes available for sale. Over the last 12 months this area has had an average of 60 closed sales per month. This represents an unsold inventory index of **5.42** MSI for this period.

Average Sale Price Going Up

According to the preliminary trends, this market area has experienced some upward momentum with the increase of Average Price this month. Prices went up **14.18%** in May 2018 to \$109,852 versus the previous year at \$96,209.

Average Days on Market Shortens

The average number of **42.83** days that homes spent on the market before selling decreased by 6.19 days or **12.62%** in May 2018 compared to last year's same month at **49.02** DOM.

Sales Success for May 2018 is Positive

Overall, with Average Prices going up and Days on Market decreasing, the Listed versus Closed Ratio finished strong this month.

There were 123 New Listings in May 2018, down **1.60%** from last year at 125. Furthermore, there were 59 Closed Listings this month versus last year at 54, a **9.26%** increase.

Closed versus Listed trends yielded a **48.0%** ratio, up from previous year's, May 2017, at **43.2%**, a **11.04%** upswing. This will certainly create pressure on a decreasing Month's Supply of Inventory (MSI) in the months to come.

Closed Listings1Pending Listings2New Listings3Inventory4Months Supply of Inventory5
New Listings3Inventory4
Inventory 4
Months Supply of Inventory 5
Average Days on Market to Sale 6
Average List Price at Closing 7
Average Sale Price at Closing 8
Average Percent of List Price to Selling Price 9
Market Summary 10

Real Estate is Local

Consumers Should Consult with a REALTOR®

Buying or selling real estate, for a majority of consumers, is one of the most important decisions they will make. Choosing a real estate professional continues to be a vital part of this process.

Identify a Professional to Manage the Procedure

REALTORS® are well-informed about critical factors that affect your specific market area - such as changes in market conditions, consumer attitudes and interest rates.

Are You Ready to Buy or Sell Real Estate?

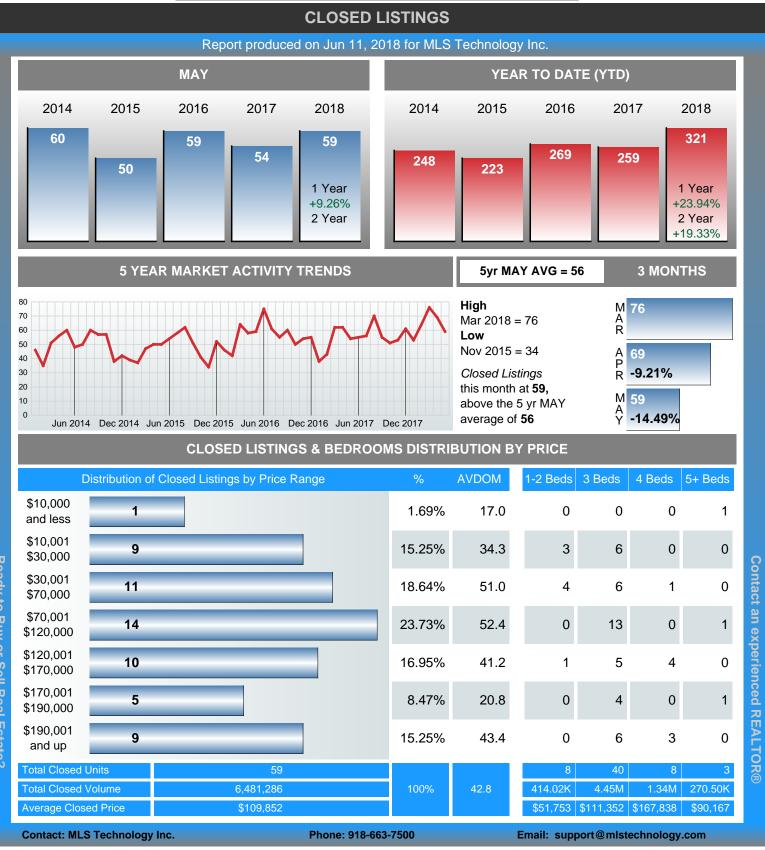
Contact an experienced REALTOR®

Visit www.tulsarealtors.com to find a REALTOR® today.

May 2018

Area Delimited by County Of Muskogee





Reports produced and compiled by RE STATS Inc. Information is deemed reliable but not guaranteed. Does not reflect all market activity.

REDATUM

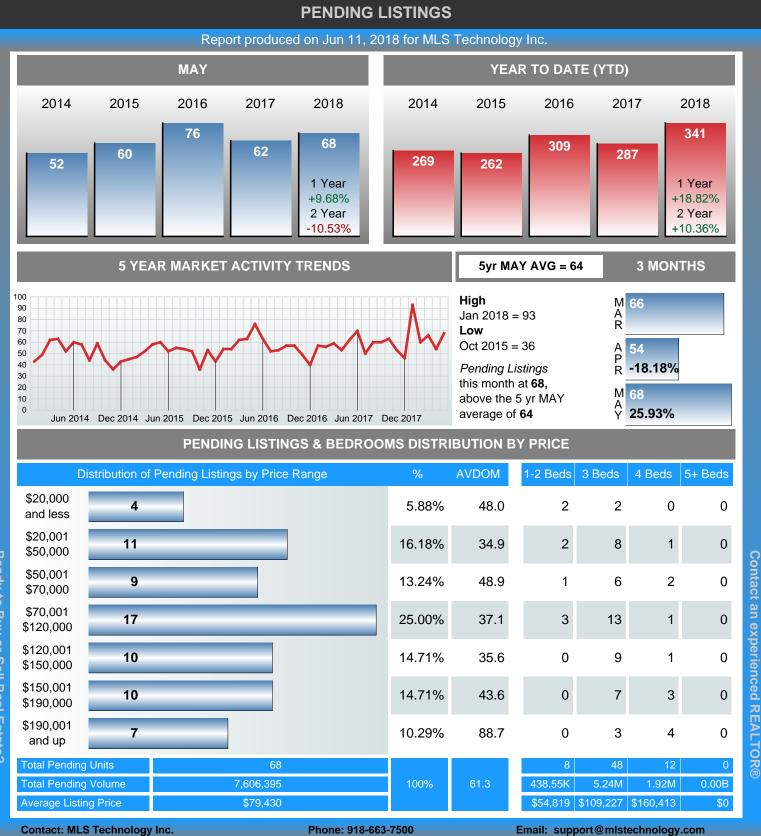
RELEDATUM

Last update: Jun 11, 2018

May 2018

Area Delimited by County Of Muskogee





RELEDATUM

Last update: Jun 11, 2018

May 2018

Area Delimited by County Of Muskogee

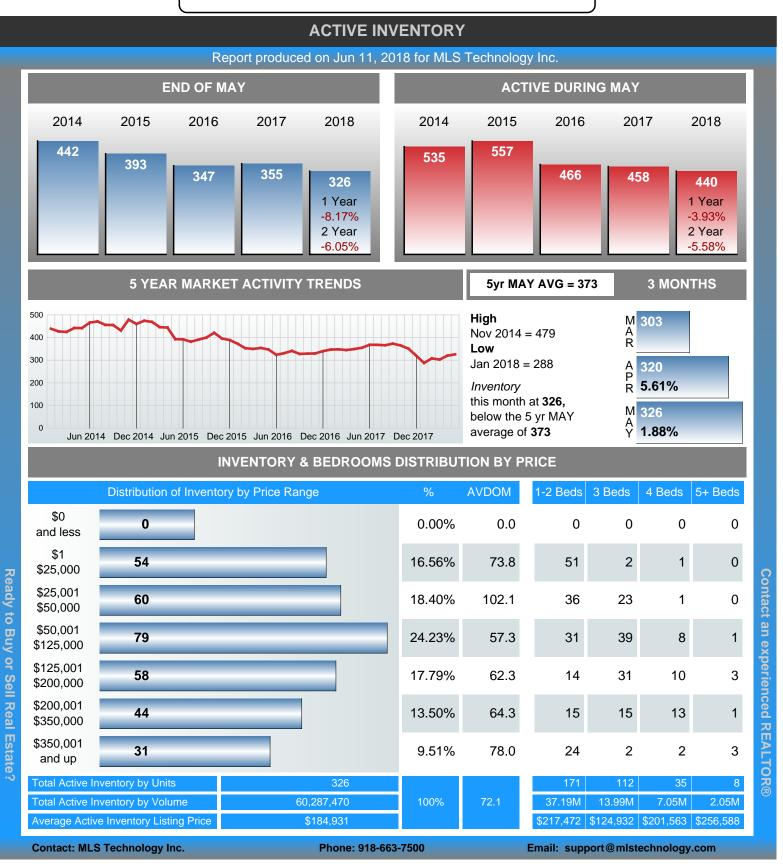




May 2018

RE DATUM Area Delimited by County Of Muskogee





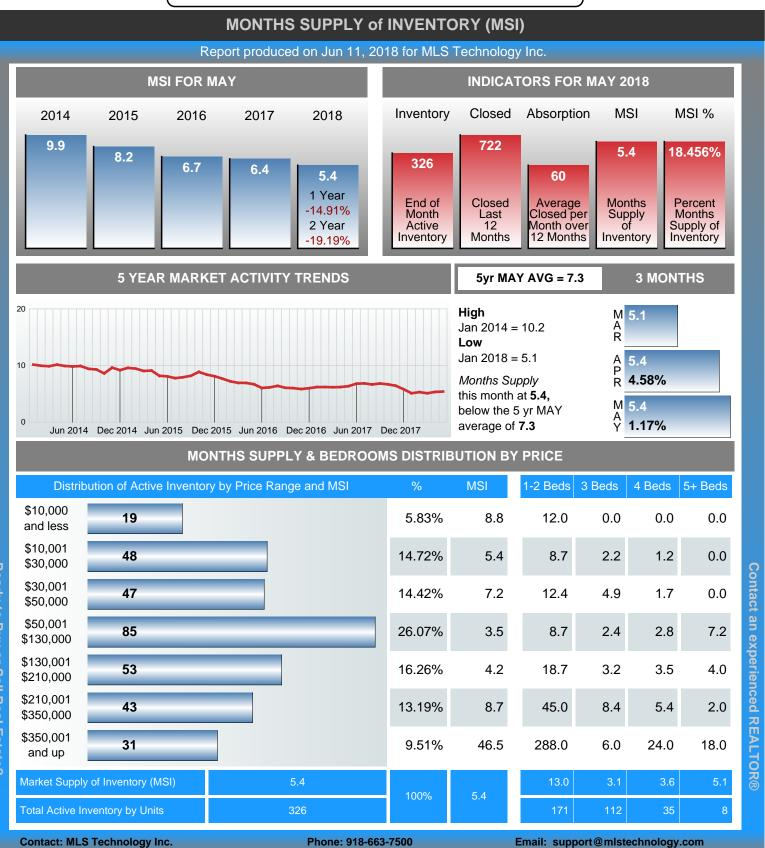
REDATUM

Last update: Jun 11, 2018

May 2018

Area Delimited by County Of Muskogee





Contact: MLS Technology Inc.

Phone: 918-663-7500

Reports produced and compiled by RE STATS Inc. Information is deemed reliable but not guaranteed. Does not reflect all market activity.

Page 6 of 11

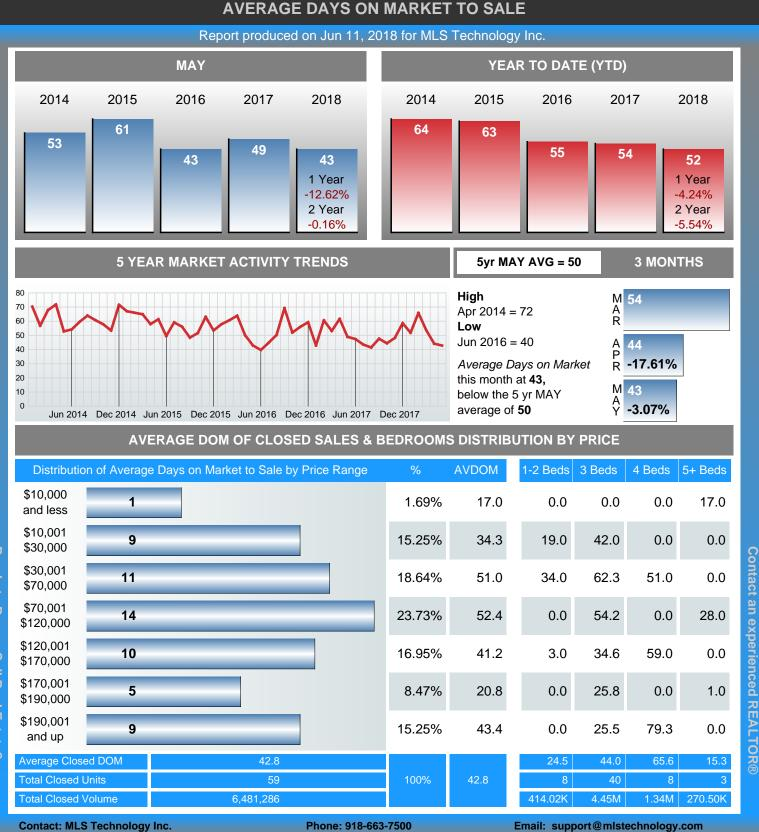
RELEDATUM

Last update: Jun 11, 2018

May 2018

Area Delimited by County Of Muskogee





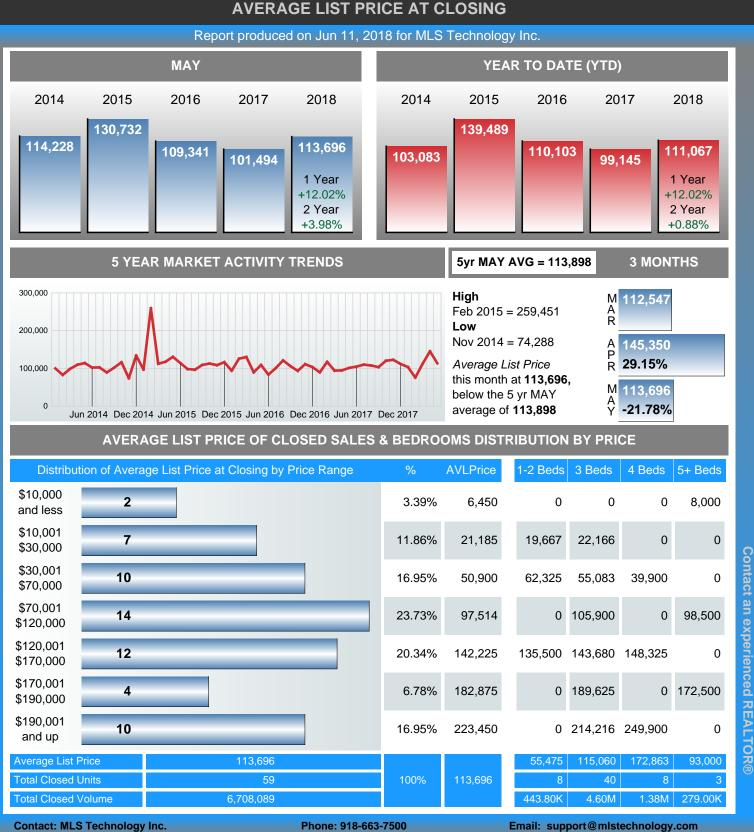
RELLDATUM

Last update: Jun 11, 2018

May 2018

Area Delimited by County Of Muskogee





Phone: 918-663-7500

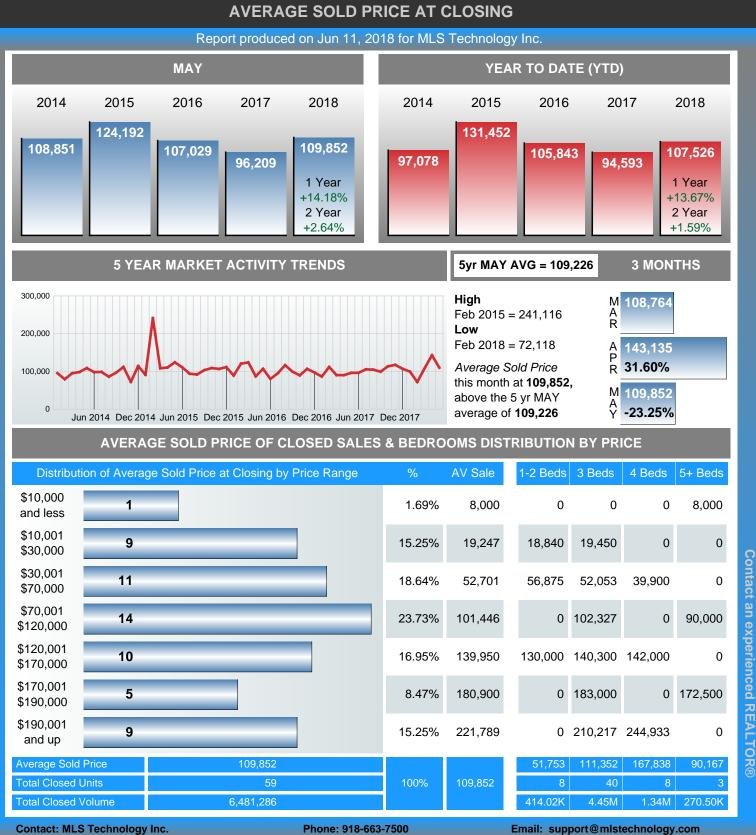
Page 8 of 11

May 2018

Area Delimited by County Of Muskogee





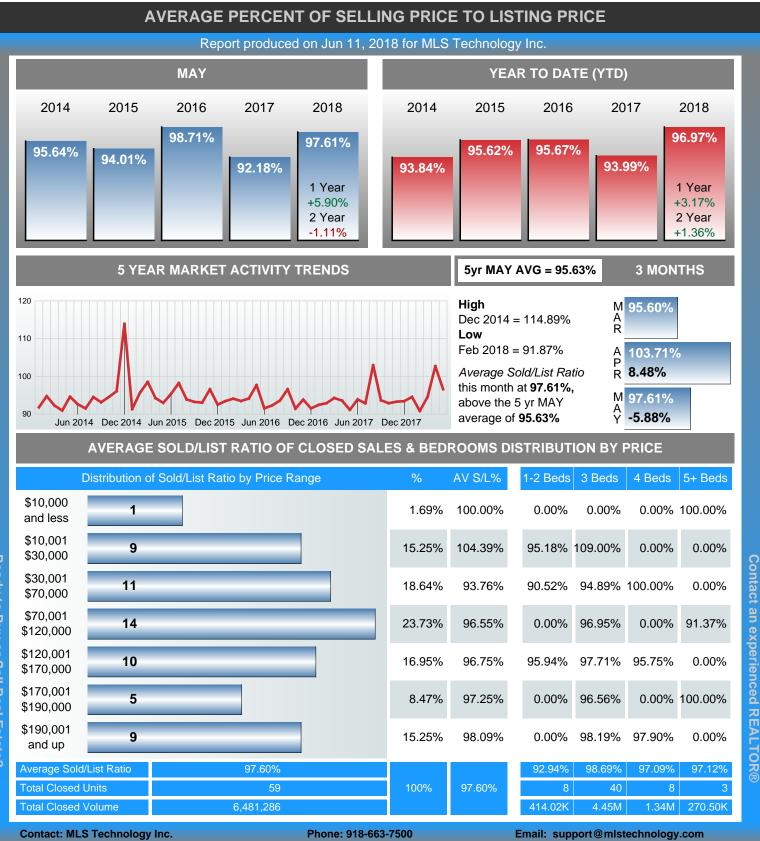


May 2018 REDATUM Area Delimited by County Of Muskogee

Data compiled from the Greater Tulsa Association of REALTORS®



Last update: Jun 11, 2018



May 2018

RELEDATUM

Area Delimited by County Of Muskogee



