

Area Delimited by Counties Creek, Okmulgee, Osage, Pawnee, Rogers, Tulsa, Wagoner - Residential Property Type

MONTHLY INVENTORY ANALYSIS

Report produced on Aug 12, 2024 for MLS Technology Inc.

Compared	July					
Metrics	2023	2024	+/-%			
Closed Listings	1,127	1,191	5.68%			
Pending Listings	1,165	1,273	9.27%			
New Listings	1,499	1,665	11.07%			
Average List Price	313,494	344,849	10.00%			
Average Sale Price	308,285	338,600	9.83%			
Average Percent of Selling Price to List Price	98.65%	98.79%	0.14%			
Average Days on Market to Sale	25.39	34.04	34.10%			
End of Month Inventory	2,515	3,070	22.07%			
Months Supply of Inventory	2.30	2.97	29.16%			

Absorption: Last 12 months, an Average of 1,035 Sales/Month Active Inventory as of July 31, 2024 = 3,070

Analysis Wrap-Up

Months Supply of Inventory (MSI) Increases

The total housing inventory at the end of July 2024 rose 22.07% to 3,070 existing homes available for sale. Over the last 12 months this area has had an average of 1,035 closed sales per month. This represents an unsold inventory index of 2.97 MSI for this period.

Average Sale Price Going Up

According to the preliminary trends, this market area has experienced some upward momentum with the increase of Average Price this month. Prices went up 9.83% in July 2024 to \$338,600 versus the previous year at \$308,285.

Average Days on Market Lengthens

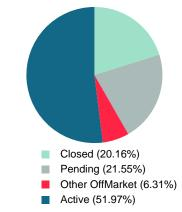
The average number of **34.04** days that homes spent on the market before selling increased by 8.66 days or 34.10% in July 2024 compared to last year's same month at 25.39 DOM.

Sales Success for July 2024 is Positive

Overall, with Average Prices going up and Days on Market increasing, the Listed versus Closed Ratio finished weak this month.

There were 1,665 New Listings in July 2024, up 11.07% from last year at 1,499. Furthermore, there were 1,191 Closed Listings this month versus last year at 1,127, a 5.68% increase.

Closed versus Listed trends yielded a 71.5% ratio, down from previous year's, July 2023, at 75.2%, a 4.86% downswing. This will certainly create pressure on an increasing Monthi¿1/2s Supply of Inventory (MSI) in the months to come.



What's in this Issue

Closed Listings	2
Pending Listings	3
New Listings	4
Inventory	5
Months Supply of Inventory	6
Average Days on Market to Sale	7
Average List Price at Closing	8
Average Sale Price at Closing	9
Average Percent of Selling Price to List Price	10
Market Summary	11

Real Estate is Local

Consumers Should Consult with a REALTOR®

Buying or selling real estate, for a majority of consumers, is one of the most important decisions they will make. Choosing a real estate professional continues to be a vital part of this process.

Identify a Professional to Manage the Procedure

REALTORS® are well-informed about critical factors that affect your specific market area - such as changes in market conditions, consumer attitudes and interest rates.

Are You Ready to Buy or Sell Real Estate?

Contact an experienced REALTOR®

MLS Technology Inc. -

Phone: 918-663-7500 Email: support@mlstechnology.com

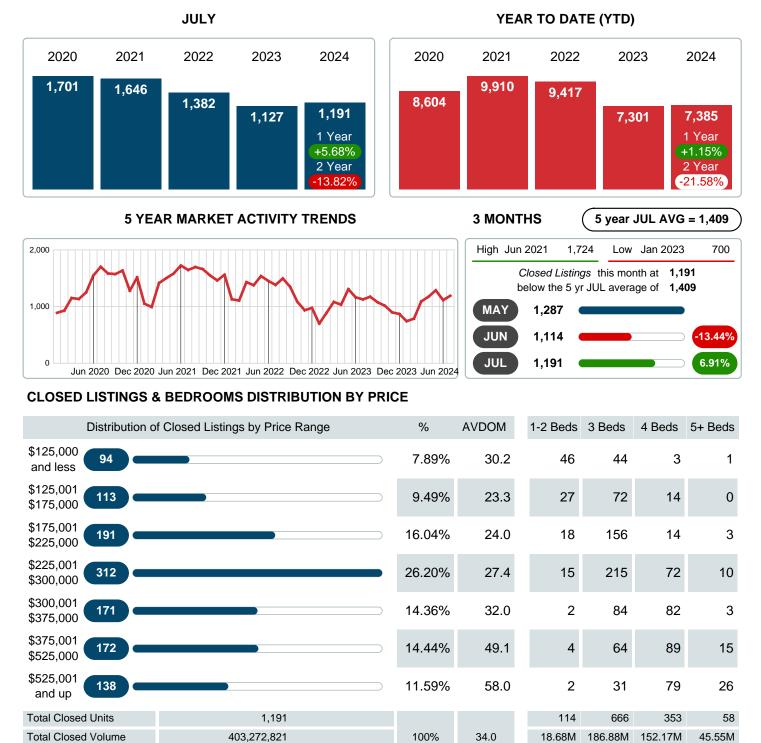


Area Delimited by Counties Creek, Okmulgee, Osage, Pawnee, Rogers, Tulsa, Wagoner - Residential Property Type



CLOSED LISTINGS

Report produced on Aug 12, 2024 for MLS Technology Inc.



Contact: MLS Technology Inc.

Average Closed Price

Phone: 918-663-7500

Email: support@mlstechnology.com

\$163,864 \$280,594 \$431,082 \$785,261

Reports produced and compiled by RE STATS Inc. Information is deemed reliable but not guaranteed. Does not reflect all market activity.

\$338,600

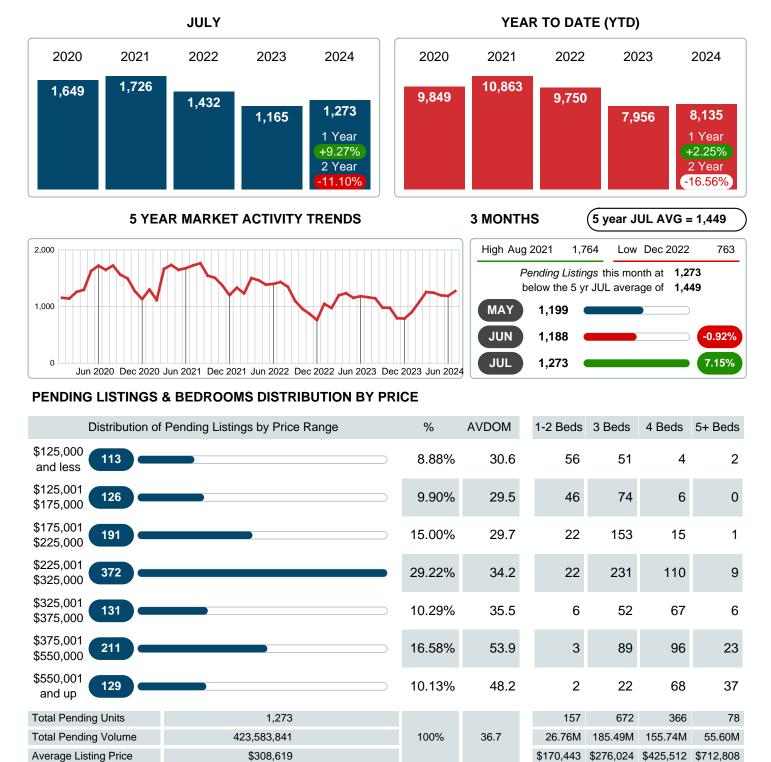


Area Delimited by Counties Creek, Okmulgee, Osage, Pawnee, Rogers, Tulsa, Wagoner - Residential Property Type



PENDING LISTINGS

Report produced on Aug 12, 2024 for MLS Technology Inc.



Contact: MLS Technology Inc.

Phone: 918-663-7500

Email: support@mlstechnology.com

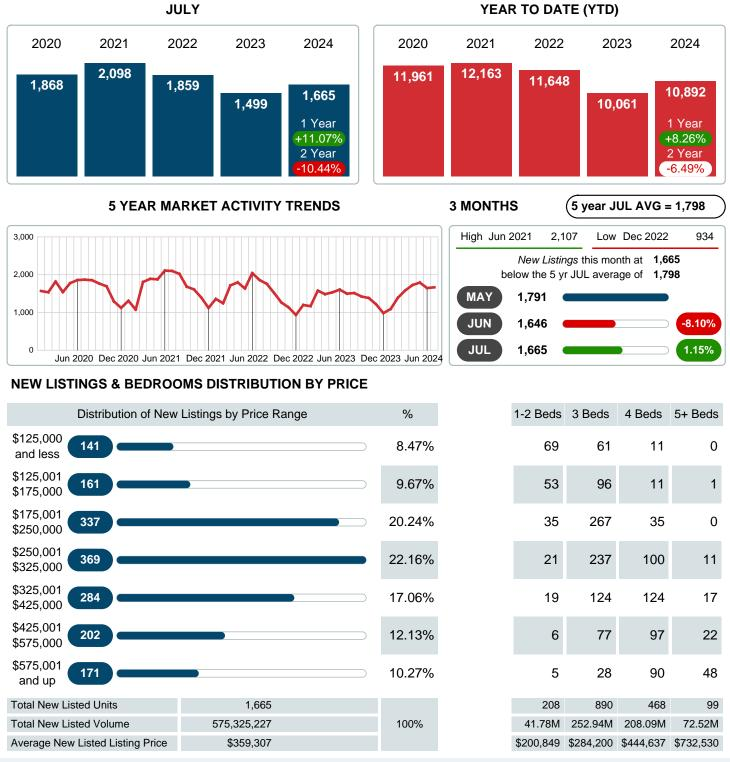


Area Delimited by Counties Creek, Okmulgee, Osage, Pawnee, Rogers, Tulsa, Wagoner - Residential Property Type



NEW LISTINGS

Report produced on Aug 12, 2024 for MLS Technology Inc.



Contact: MLS Technology Inc.

Phone: 918-663-7500

Email: support@mlstechnology.com

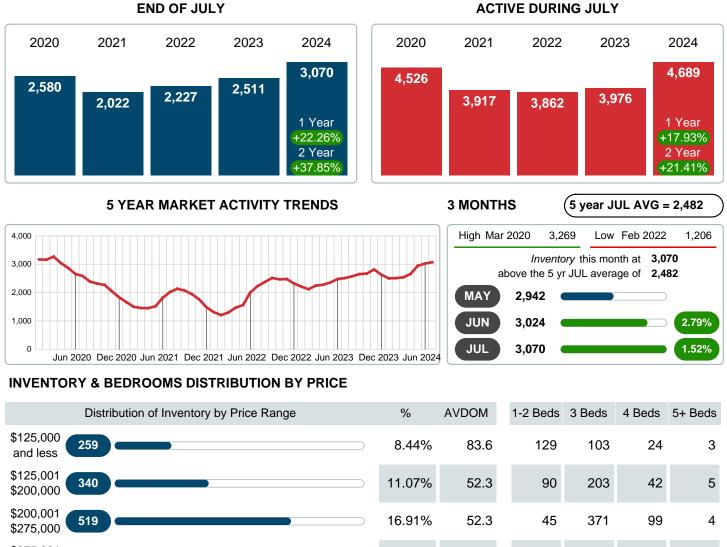


Area Delimited by Counties Creek, Okmulgee, Osage, Pawnee, Rogers, Tulsa, Wagoner - Residential Property Type



ACTIVE INVENTORY

Report produced on Aug 12, 2024 for MLS Technology Inc.



\$125,000 259)	8.44%	83.6	129	103	24	3
\$125,001 \$200,000 340		11.07%	52.3	90	203	42	5
\$200,001 519		16.91%	52.3	45	371	99	4
\$275,001 678		22.08%	55.4	36	363	248	31
\$375,001 597 \$525,000		19.45%	69.9	19	254	273	51
\$525,001 358		11.66%	83.3	18	72	201	67
\$700,001 319 and up		10.39%	80.1	15	48	153	103
Total Active Inventory by Units	3,070			352	1,414	1,040	264
Total Active Inventory by Volume	1,311,781,406	100%	65.6	83.45M	458.60M	542.99M	226.75M
Average Active Inventory Listing Price	\$427,290			\$237,064	\$324,327	\$522,101	\$858,905
Contact: MLS Technology Inc. Phone: 918-663-7		63-7500 Email: support@mlstechnology.com					

MSI FOR JULY

July 2024



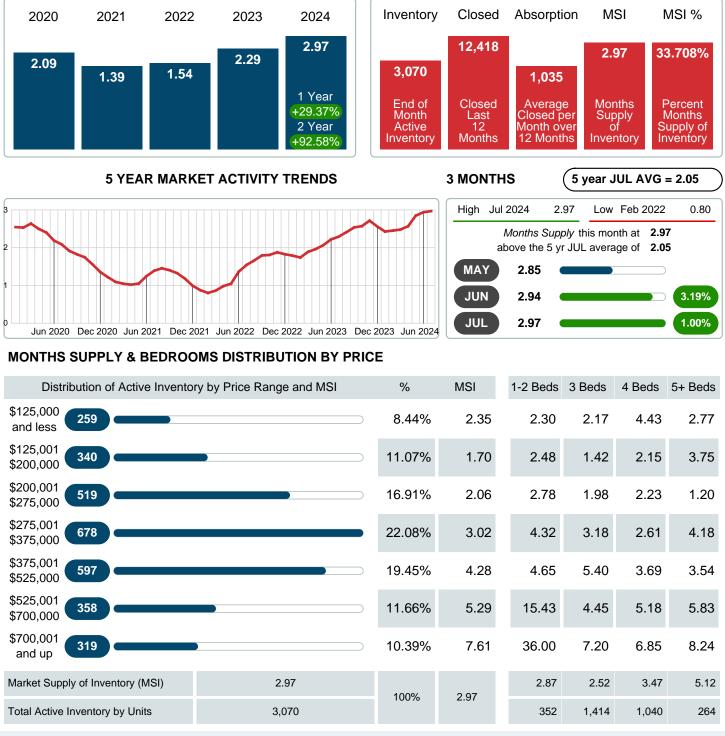
Area Delimited by Counties Creek, Okmulgee, Osage, Pawnee, Rogers, Tulsa, Wagoner - Residential Property Type



INDICATORS FOR JULY 2024

MONTHS SUPPLY of INVENTORY (MSI)

Report produced on Aug 12, 2024 for MLS Technology Inc.



Contact: MLS Technology Inc.

Phone: 918-663-7500

Email: support@mlstechnology.com

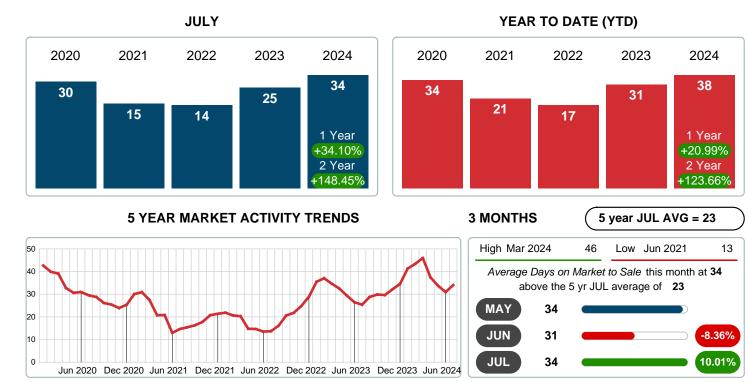


Area Delimited by Counties Creek, Okmulgee, Osage, Pawnee, Rogers, Tulsa, Wagoner - Residential Property Type



AVERAGE DAYS ON MARKET TO SALE

Report produced on Aug 12, 2024 for MLS Technology Inc.



AVERAGE DOM OF CLOSED SALES & BEDROOMS DISTRIBUTION BY PRICE

Distribution of Average Days	on Market to Sale by Price Ran	ge	%	AVDOM	1-2 Beds	3 Beds	4 Beds	5+ Beds
\$125,000 94 94			7.89%	30	27	32	68	29
\$125,001 \$175,000 113			9.49%	23	23	23	27	0
\$175,001 \$225,000			16.04%	24	25	21	44	63
\$225,001 \$300,000 312			26.20%	27	19	24	39	33
\$300,001 \$375,000			14.36%	32	5	30	34	29
\$375,001 \$525,000 172			14.44%	49	136	49	45	52
\$525,001 and up			11.59%	58	7	62	60	49
Average Closed DOM	34				28	29	44	46
Total Closed Units	1,191		100%	34	114	666	353	58
Total Closed Volume	403,272,821				18.68M	186.88M	152.17M	45.55M

Contact: MLS Technology Inc.

Phone: 918-663-7500

Email: support@mlstechnology.com

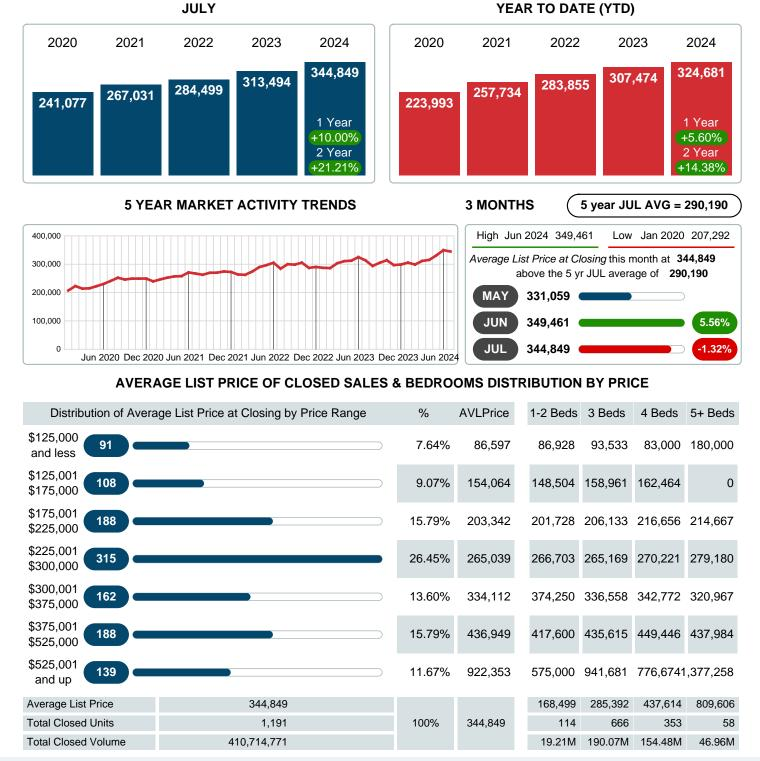


Area Delimited by Counties Creek, Okmulgee, Osage, Pawnee, Rogers, Tulsa, Wagoner - Residential Property Type



AVERAGE LIST PRICE AT CLOSING

Report produced on Aug 12, 2024 for MLS Technology Inc.



Contact: MLS Technology Inc.

Phone: 918-663-7500

Email: support@mlstechnology.com



and up

Average Sold Price

Total Closed Units

Total Closed Volume

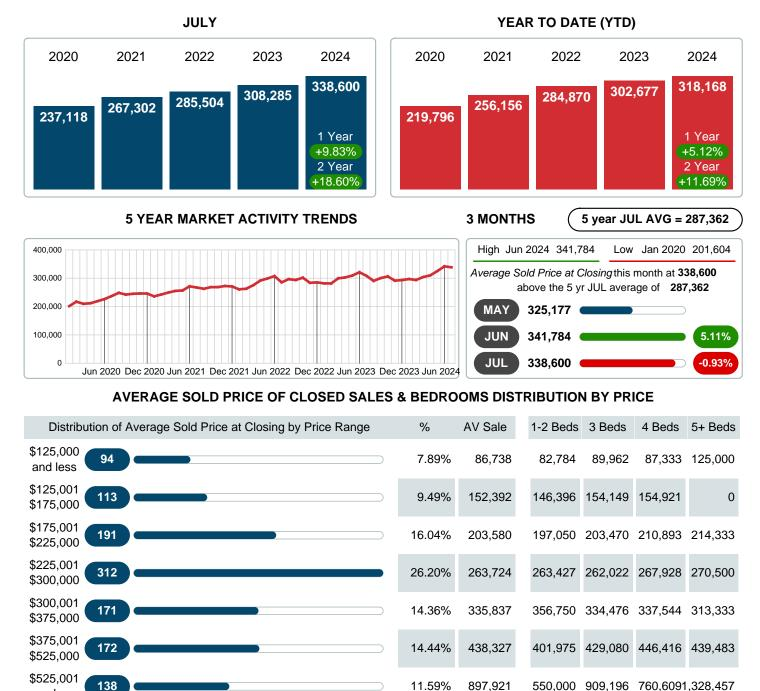
Contact: MLS Technology Inc.

Area Delimited by Counties Creek, Okmulgee, Osage, Pawnee, Rogers, Tulsa, Wagoner - Residential Property Type



AVERAGE SOLD PRICE AT CLOSING

Report produced on Aug 12, 2024 for MLS Technology Inc.



Reports produced and compiled by RE STATS Inc. Information is deemed reliable but not guaranteed. Does not reflect all market activity.

Phone: 918-663-7500

100%

338,600

338,600

403,272,821

1,191

785,261

45.55M

58

431,082

152.17M

353

163,864

114

18.68M 186.88M

280,594

666

Email: support@mlstechnology.com



Area Delimited by Counties Creek, Okmulgee, Osage, Pawnee, Rogers, Tulsa, Wagoner - Residential Property Type



AVERAGE PERCENT OF SELLING PRICE TO LISTING PRICE

Report produced on Aug 12, 2024 for MLS Technology Inc.



Distribution c	of Sold/List Ratio by Price Range	%	AV S/L%	1-2 Beds	3 Beds	4 Beds	5+ Beds
\$125,000 94 end less		7.89%	96.47%	95.80%	96.91%	109.19%	69.44%
\$125,001 \$175,000 113		9.49%	97.82%	98.78%	97.82%	95.95%	0.00%
\$175,001 \$225,000 191		16.04%	99.45%	97.84%	99.80%	97.52%	99.95%
\$225,001 \$300,000 312		26.20%	99.42%	98.80%	99.01%	101.08%	97.09%
\$300,001 \$375,000 171		14.36%	99.01%	96.44%	99.55%	98.57%	97.59%
\$375,001 \$525,000		14.44%	99.14%	96.35%	98.65%	99.38%	100.60%
\$525,001 138 and up		11.59%	98.15%	95.83%	97.69%	98.45%	97.99%
Average Sold/List Ratio	98.80%			97.25%	98.90%	99.20%	98.09%
Total Closed Units	1,191	100%	98.80%	114	666	353	58
Total Closed Volume	403,272,821			18.68M	186.88M	152.17M	45.55M

Contact: MLS Technology Inc.

Phone: 918-663-7500

Email: support@mlstechnology.com

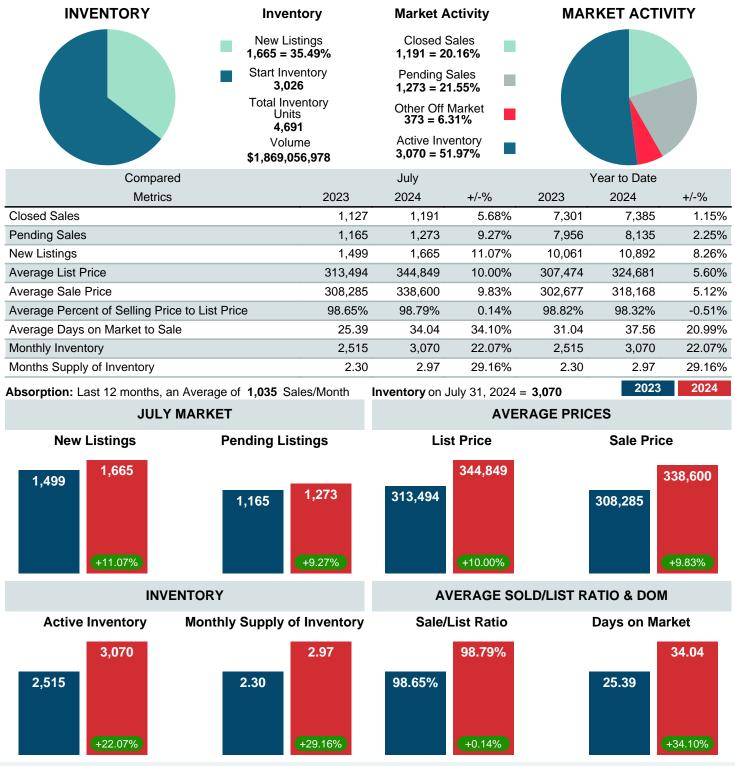


Area Delimited by Counties Creek, Okmulgee, Osage, Pawnee, Rogers, Tulsa, Wagoner - Residential Property Type



MARKET SUMMARY

Report produced on Aug 12, 2024 for MLS Technology Inc.



Contact: MLS Technology Inc.

Phone: 918-663-7500

Email: support@mlstechnology.com